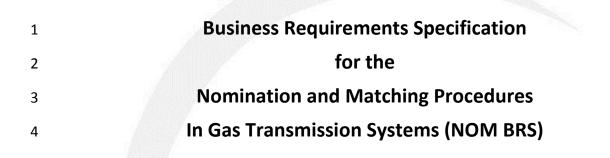


BAL0453-13 Business Requirements Specification Nomination and Matching Procedures 27 May 2015 Rev14



Version 0 Revision 14 – 2015-05-27

6

- 7
- 8



9 Log of changes

Change	Date of change	Issuer of change
References to NC BAL updated based on structure of Regulation after comitology	1 July 2014	ENTSOG
Addition of a table reflecting reference documents and status of these	1 July 2014	ENTSOG
Addition of authorisation process for single sided nominations in point 3.3.3.3		Š.,
Addition of optional time stamp to the forward nomination flow in point 3.5.3	27 May 2015	ENTSOG
Minor clarifications:		
Clarification on legal scope in lines 116-118	27 May 2015	
 Clarification on content of nomination in lines 210- 212 		
Clarification on submission of interruption notice in lines 480-482		



Table of contents

12	1 Objec	ctive	6
13	2 Scope	e	6
14	3 Busin	ness requirements	8
15		Nomination requirements	
16	3.2 l	List of actors	9
17	3.2.1	Registered Network User	9
18	3.2.2	Transmission System Operator	9
19	3.3 l	Use case detail	10
20	3.3.1	Provide market specific information	10
21	3.3.2	Submit nominations	10
22	3.3.3	Process nomination requests received	11
23	3.3	3.3.1 Process single sided nominations	11
24	3.3	3.3.2 Process nominations	11
25	3.3	3.3.3 Authorisation process for single sided nominations	12
26	3.3.4		
27	3.3.5	Confirm nominations	
28	3.4 I	Information flow definition	13
29	3.4.1		
30	3.4.2	Nomination Workflow	15
31	3.4	4.2.1 Pre-nomination process workflow	15
32	3.4	1.2.2 Nomination process workflow	16
33	3.4.3	General Acknowledgement process	
34	3.4	A.3.1 Business process definition	
35	3.4	1.3.2 Technical acknowledgment	20
36	3.4	1.3.3 Application acknowledgment	20
37	3.5 I	Information model requirements	22
38	3.5.1	Nomination information flow	22
39	3.5.2	Interruption information flow	23
40	3.5.3	Forward nomination flow	25
41	3.5.4	Matching submission information flow	26



42	3.5.5	Matching results information model	28
43	3.5.6	Registered Network User confirmation information flow	29
44	3.6 C	Definitions of the attributes used in all the models	31
45	3.7 F	Requirements per process	34
46	3.7.1	Nomination process	34
47	3.7.2	Forward nomination process	34
48	3.7.3	Interruption process	35
49	3.7.4	Matching process	35
50	3.7.5	Matching Transmission System Operator confirmation process	
51	3.7.6	Registered Network User confirmation process	
52	4 Refer	ence documents	



Table of figures

55	Figure 1: overview of the Nomination process use case	. 8
56	Figure 2: Information flow sequence	14
57	Figure 3: Pre-nomination workflow	15
58	Figure 4: Nomination workflow	16
59	Figure 5: Nomination process workflow	18
60	Figure 6: Acknowledgement process	20
61	Figure 7: Nomination information flow	22
62	Figure 8: Interruption information flow	23
63	Figure 9: Forward nomination flow	25
64	Figure 10: Matching information flow	27
65	Figure 11: Nomination confirmation information flow	28
66	Figure 12: Registered Network User nomination confirmation information flow	29
67	Figure 13: Nomination process information requirements	34
68	Figure 14: Forwarded nomination information requirements	34
69	Figure 15: Interruption process information requirements	35
70	Figure 16: Matching process information requirements	35
71	Figure 17: TSO confirmation process information requirements	36
72	Figure 18: Registered Network User confirmation information requirements	36



74 1 Objective

Commission Regulation (EU) No 312/2014 of 26 March 2014 establishing a Network Code on Gas Balancing of Transmission Networks (hereinafter 'NC BAL') sets forth provisions in respect to gas balancing regimes within the borders of the European Union with the aim to

78 facilitate gas trading across Balancing Zones toward greater market integration.

It defines gas balancing rules, including network-related rules on nominations procedure, on
imbalance charges and on operational balancing as required by Article 8(6)(j) of Regulation
(EC) No 715/2009.

82 Its aim is to harmonise gas balancing arrangements to support the completion and 83 functioning of the European internal gas market, the security of supply and appropriate 84 access to the relevant information, in order to facilitate trade, including cross-border trade, 85 to move forward towards greater market integration.

Commission Regulation (EU) No 984/2013 of 14 October 2013 establishing a Network Code
 on Capacity Allocation Mechanisms in Gas Transmission Systems (hereinafter 'NC CAM')
 defines how adjacent Transmission System Operators cooperate in order to facilitate

- 89 capacity sales, taking into consideration general commercial as well as technical rules related
- 90 to capacity allocation mechanisms. The Congestion Management Principles (CMP) guidelines
- 91 provide rules in respect to contractual congestion in gas transmission networks.

92 This document defines the business requirements that are necessary for a harmonised 93 software implementation of the information exchanges necessary to satisfy the processes 94 defined in the above mentioned Network Codes in addition to the future Network Code on 95 Interoperability and Data Exchange Rules (hereinafter 'NC INT').

96 **2** Scope

97 This document outlines the external business requirements that are necessary in order to

98 ensure a harmonised transmission of information between parties participating in the
 99 nomination and matching environment. It is intended for use by parties involved in such an
 100 implementation. In particular, it forms a specification to enable EASEE-gas to produce
 101 documentation that can be approved and published.

- 102 This Business Requirements Specification (BRS) covers the requirements for the harmonised 103 implementation of nomination and matching process exchanges.
- 104 This Business Requirements Specification (BRS) is targeted towards business-to-business 105 application interfaces. However, it may be equally put into place in a more user-orientated 106 fashion through a web-based service.
- 107 This document does not define a governance process for attribute definitions or other 108 requirements. Such a process will need to be determined and defined elsewhere.
- 109 The requirements set out in this document are subject to change if there is any change in the
- 110 obligations on transmission system operators.



- 111 The Business Requirements Specification does not describe the process for determining the 112 identification of which capacity is to be interrupted.
- 113 In the diagrams the notions of initiating and matching system operator appear, these roles may
- be provided by an intermediary where there is agreement between the transmission system
- 115 operators.
- 116 For the avoidance of doubt, this document provides no formal obligations on TSOs and relevant
- 117 NRAs with regards to how they are going to implement Art.19(7) of Commission Regulation (EU)
- 118 No 984/2013 in their national systems.
- This document, for readability purposes, uses the single sided nomination process as systematically coming from the Initiating System Operator. However it should be clearly understood that a single sided nomination can be received by one or the other Transmission System Operators as bilaterally agreed by them. The receiver of the single sided nomination is independent from the initiating or matching role being played. If the Transmission System Operators agree then network users can decide themselves which Transmission System Operator will receive a single-sided nomination.
- 126 Note: The information requirements specify that multiple connection points are possible within 127 an information flow. However it has been left to each Transmission System Operator to 128 determine whether or not in an information flow it will be permitted to provide only one 129 connection point or multiple connection points.
- 130 It should also be noted that all timings mentioned in the document are the maximum possible.131 All actions, however, should be taken as soon as reasonably possible.
- 132 For the submission of singles-sided nominations, the transmission system operators active at a 133 respective connection point shall agree and make public to which of them single-sided
- 134 nominations shall be submitted.



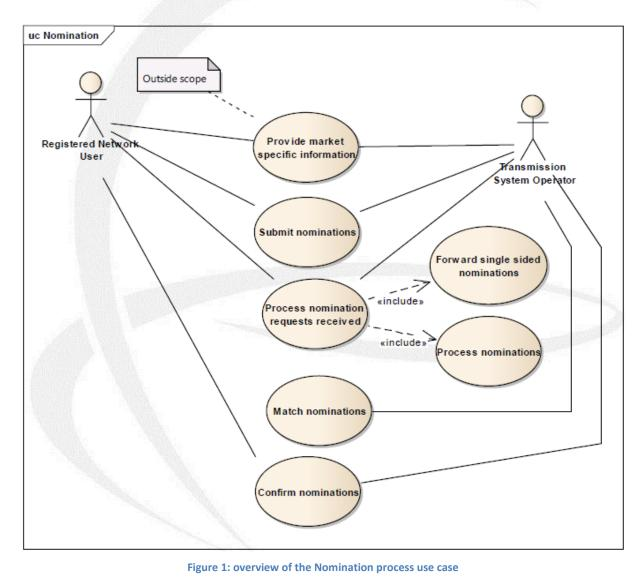
135 **3** Business requirements

136 This section describes in detail the business requirements that the information flows are 137 intended to satisfy.

138 **3.1** Nomination requirements

This section outlines the overall business process behaviour of the system without going into the detailed internal workings of each entity. It defines the external requirements of the business process: the relationships between the entities concerned.

142





145 **3.2** *List of actors*

146 **3.2.1** Registered Network User

A network user that has acceded to and is compliant with all applicable legal and contractual
requirements that enable him/her to book and use capacity on the relevant Transmission
System Operator's network under a capacity contract.

A Registered Network User in the context of this document has obtained a right to nominateand is understood in NC BAL as a Network User.

152 **3.2.2 Transmission System Operator**

A natural or legal person who carries out the function of transmission and is responsible for operating, ensuring the maintenance of, and, if necessary, developing the transmission system in a given area, and, where applicable, its interconnections with other systems. It is also responsible for ensuring the long term ability of the system to meet reasonable demands for the transportation of gas.

- 158 At each connection point a Transmission System Operator may have specific roles in 159 different contexts:
- 160 1. In the context of double-sided nominations in the interface with the Registered 161 Network User:
- That of a Transmission System Operator who receives all nominations submitted
 by the Registered Network Users registered in the system operator's area.
- 164 2. In the context of single sided nominations in the interface with the Registered165 Network User:
- That of the active Transmission System Operator who receives the single sided nominations submitted by a Registered Network User on behalf of itself and on behalf of the counter party Registered Network User of the adjacent Transmission System Operator to whom the active Transmission System Operator forwards the single sided nominations;
- That of the passive Transmission System Operator who is adjacent to the active
 Transmission System Operator and receives the single sided nominations
 forwarded by the active Transmission System Operator.
- 174 3. In the context of the matching process between Transmission System Operators
- That of an Initiating Transmission System Operator who is the Transmission
 System Operator that initiates the matching process by sending all necessary
 data to the Matching Transmission System Operator;
- That of a Matching Transmission System Operator who is the Transmission
 System Operator that performs the matching process and who sends the results
 to the Initiating Transmission System Operator.



181 **3.3 Use case detail**

182 **3.3.1** Provide market specific information

This use case enables the provision of market specific information related to the Registered
 Network User to the Transmission System Operator. It is outside the scope of this Business
 Requirement Specification and is only provided for information.

- 186 This enables the establishment of the business rules and obligations for the use of single 187 sided and double sided nominations between the Transmission System Operator and the
- 188 Registered Network User.

189 **3.3.2** Submit nominations

This use case enables a Registered Network User to provide nominations for processing to a Transmission System Operator. A nomination may be submitted by only the Registered Network User at the side of the active Transmission System Operator on behalf of both parties (known as a single sided nomination) or by each Registered Network User on each side of the connection point (known as a double sided nomination).

- A single sided nomination means that there is no corresponding nomination transmitted by
 the counter party Registered Network User to its Transmission System Operator. The active
 Transmission System Operator will forward the single sided nominations to the adjacent
 passive Transmission System Operator.
- Both Transmission System Operators will agree bilaterally on who will be the active Transmission System Operator that receives the single sided nominations from his Registered Network Users. In principle, the Transmission System Operator that requires the nomination information more urgently due to market processes should be foreseen as active Transmission System Operator. However, if the involved Transmission System Operators agree, the concerned Registered Network Users can decide themselves which of the Transmission System Operators will receive the single sided nominations.
- A double sided nomination means that both Registered Network Users must submit nominations independently to their respective Transmission System Operators on each side of the connection point.
- A nomination request made by a Registered Network User to the active Transmission System Operator may contain a mix of both single sided and double sided nominations. Each individual nomination within a nomination request refers to a specific account pair, a specific connection point and a flow direction.
- There is no distinction made in the nomination request between bundled and unbundled capacity or between firm and interruptible capacity. The nomination request on a given connection point shall contain uniquely the total nominated quantity, the flow direction and the counterpart. The Transmission System Operators at a connection point may decide to allow Registered Network Users to submit nomination requests on both directions of the gas
- 218 flow or to submit the net nomination request.



219 **3.3.3** *Process nomination requests received*

This use case enables the Transmission System Operator receiving a nomination request to validate its content. This process will be detailed in the use cases "process single sided nominations" and "process nominations" described below.

The Transmission System Operator always acknowledges receipt of the nominations from the Registered Network User and the forwarded nominations from the Transmission System Operator that received a single sided nomination. The acknowledgement may be either positive or negative.

220 positive of negative.

227 **3.3.3.1** Process single sided nominations

228 For the purposes of clarity and ease of description the process for single sided nominations 229 described in this document shows cases in which the active Transmission System Operator is 230 always the Initiating Transmission System Operator and the passive Transmission System 231 Operator is always the Matching Transmission System Operator. In practice, this 232 combination of roles of the Transmission System Operators at a connection point is not a 233 requirement. Depending on the agreement of the involved Transmission System Operators, 234 single sided nominations could be submitted to both, the Initiating Transmission System 235 Operator or the Matching Transmission System Operator.

236 All single sided nominations shall be passed by the active Transmission System Operator to 237 the passive Transmission System Operator for local processing. Unless agreed otherwise by 238 the involved Transmission System Operators, this shall be done as soon as technically 239 possible and feasable but no later than 15 minutes after the (re)-nomination deadline(s). If 240 required by the passive Transmission System Operator, the forwarded nomination message 241 shall additionally contain for each received single sided nomination the point of time at 242 which the original nomination message was technically received by the active Transmission 243 System Operator.

- A single sided nomination shall only be forwarded to the passive Transmission System
 Operator once the syntactical and semantic content of the submitted nomination is
 coherent.
- It should be noted that within this process, the passive Transmission System Operator has to
 process all the single sided nominations that have been received from the active
 Transmission System Operator as if it would be a nomination sent by his own Registered
 Network User, to ensure that the validation rules are respected.
- 251 The forwarded nominations shall be transmitted on a per connection point basis.

252 3.3.3.2 Process nominations

All double sided and single sided nominations are handled together on a connection point,account pair and on a flow direction basis.

255 Standard processing is then carried out on each nomination to ensure that it respects all 256 validation rules as well as ensuring that it remains within the nomination possibilities



allowed for the Registered Network User, taking into account the time required for theforwarding in case of single sided nominations.

- 259 When necessary the Transmission System Operator provides interruption notifications to the
- 260 Registered Network User. Such notifications are for information and are only submitted once
- 261 per nomination period.

262 Once processing has been completed the Initiating Transmission System Operator transmits

to the Matching Transmission System Operator the nominations as processed as well as the

264 nominations as received if agreed bilaterally by the Transmission System Operators.

265 **3.3.3.3** Authorisation process for single sided nominations

266 For the use of single sided nominations, the passive Transmission System Operator needs to 267 establish a process that enables the counter party Registered Network User to authorise the 268 Registered Network User in the system of the active Transmission System Operator to submit single sided nominations on its behalf to the active Transmission System Operator. 269 270 Such an authorisation could e.g. be conducted via a website interface, an addendum to the 271 transport contract, an edig@s message, etc. The passive Transmission System Operator shall 272 check whether for all forwarded single sided nominations a valid authorisation from the 273 concerned counter party Registered Network User to the nominating Registered Network 274 User is in place.

- The authorisation from the counter party Registered Network User to the passiveTransmission System Operator shall contain at least the following information:
- The account or portfolio code of the Registered Network User that is authorising
 another Registered Network User to submit single sided nominations on its behalf;
- The account or portfolio code of the Registered Network User that is authorised to submit single sided nominations on its behalf;
- The connection points for which the authorisation is valid;
- The validity period (start and end date) of the authorisation.

283 The above-described authorisation process is not obligatory for cases in which a single sided 284 nomination is submitted on behalf of one legal entity active in both networks, if the involved 285 Transmission System Operators conclude a bilateral agreement allowing them to check the 286 identities of nominating Registered Network Users. In such a case, the involved transmission 287 system operator can decide not to require an authorisation from the network user in order 288 to process single sided nominations. If in such a case the Registered Network User that 289 submitted a single sided nomination to the active Transmission System Operator is also 290 submitting a corresponding counter nomination to the passive Transmission System 291 Operator, the nominations shall be processed as double sided nominations, unless specified 292 otherwise by the Transmission System Operators.

If a passive Registered Network User submits a nomination to the passive TransmissionSystem Operator affecting an account or portfolio code of the active Registered Network



295 User for a period for which a valid authorisation between the two Registered Network Users 296 is in place, the nomination shall be processed as double sided and the respective 297 authorisation shall be deactivated for the respective gas day, unless specified otherwise by 298 the Transmission System Operators.

299 3.3.4 Match nominations

300 This use case enables the Matching Transmission System Operator to match the processed 301 results from both sides and to determine the quantities that are to be confirmed.

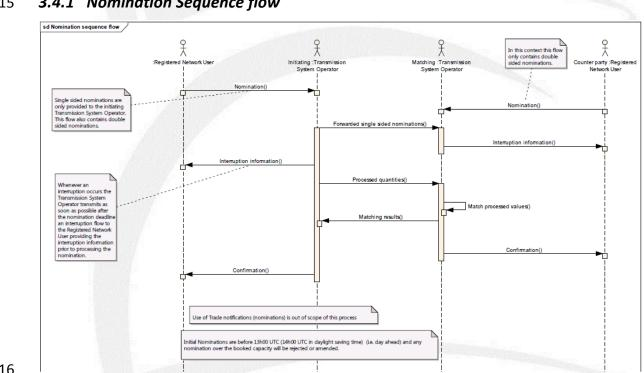
302 Once the matching has been finalised the confirmed nominations and the processed quantities 303 established by the Matching Transmission System Operator are transmitted to the Initiating 304 Transmission System Operator. If agreed between Transmission System Operators the double 305 sided original nominations received by the Matching Transmission System Operator may also be 306 transmitted.

3.3.5 Confirm nominations 307

308 This use case enables a Transmission System Operator to confirm to the Registered Network 309 User the results of the submitted nomination requests.

310 In the case of single sided nominations as well as double sided nominations each Transmission 311 System Operator shall provide the confirmed nominations to their respective Registered 312 Network User.

3.4 Where the registered Network User submits single sided, he may also inform the 313 314 counterparty of the results. Information flow definition



315 3.4.1 Nomination Sequence flow



Figure 2: Information flow sequence

The operational sequence is broken down into 5 mandatory information flows and one optional flow. A sixth flow simply identifies for clarification the point where matching takes place.

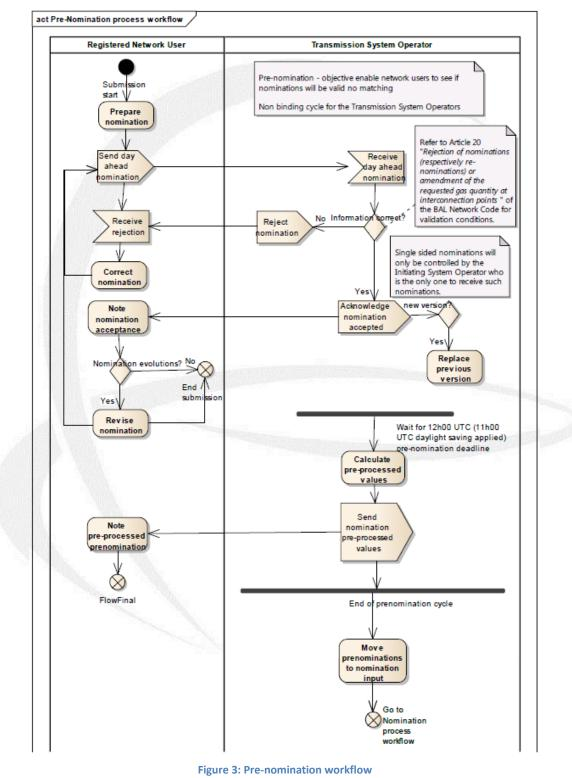
- 321 The five mandatory flows are:
- The transmission of nomination information between the Registered Network User and the Transmission System Operator. In case of double sided nominations, the information shall be submitted to the Initiating Transmission System Operator and to the Matching Transmission System Operator by the respective Registered Network User(s). In case of single sided nominations, the information shall be submitted to the active Transmission System Operator (in this example being the Initiating Transmission System Operator).
- The transmission of single sided nomination information from the active
 Transmission System Operator to the passive Transmission System Operator (in this
 example from the Initiating Transmission System Operator to the Matching
 Transmission System Operator) in accordance with point 3.3.3.1 all the single sided
 nominations that have been received.
- 3. The transmission of matching information between the Initiating Transmission
 System Operator and the Matching Transmission System Operator. This transmission
 occurs within 45 minutes after the nomination deadline and contains all the
 nominations processed by the Initiating Transmission System Operator and optionally
 the nomination.
- 4. The transmission of the matching results between the Matching Transmission System
 Operator and the Initiating Transmission System Operator. This transmission occurs
 within 90 minutes after the nomination deadline and contains at least all the
 nominations where the processed information has been matched and that are
 confirmed. It also contains the processed results on the Matching Transmission
 System Operator side and optionally the nomination.
- 345 5. The transmission of the confirmation between the Transmission System Operator
 346 and the Registered Network Users. This transmission occurs within two hours after
 347 the nomination deadline and contains the results of their nominations.

A sixth information flow, interruption information, only occurs in the case where a Transmission System Operator has introduced an interruption to the Registered Network User nomination. In this case the Transmission System Operator informs the Registered Network User of the interruptions that have affected the nomination. This information is basically provided for information since processing of the nomination may not yet be completed. It must occur within the 45 minutes after the nomination deadline.



354 **3.4.2** Nomination Workflow

355 3.4.2.1 Pre-nomination process workflow

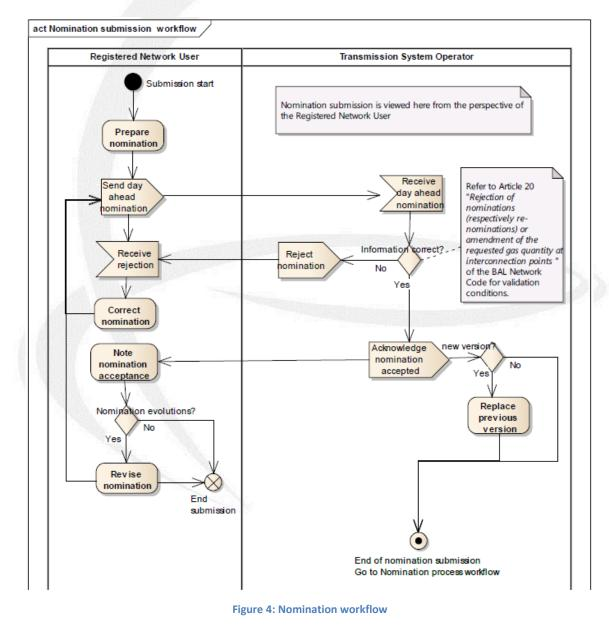




The pre-nomination process is to enable a Registered Network User to verify if the nominations submitted are valid in the environment of the receiving Transmission System Operator. The Registered Network User receives a response based on the pre-processed values. There is no matching carried out nor is the information passed to the Matching Transmission System Operator.

This step is not a binding possibility for a Transmission System Operator and may be not permitted if not agreed by both Transmission System Operators. If the step is permitted then the Registered Network User may decide to use it or not.

366 3.4.2.2 Nomination process workflow





- 369 Nomination submissions are carried out as depicted in figure 4. The Registered Network370 User submits all nominations to the local Transmission System Operator.
- 371 In the case of single sided nominations only the Registered Network User whose
- 372 Transmission System Operator acts as the active Transmission System Operator submits the
- 373 single sided nominations.
- 374 Once the nomination submission has terminated and the nomination deadline has been met
- the matching process as depicted in figure 5 is carried out.





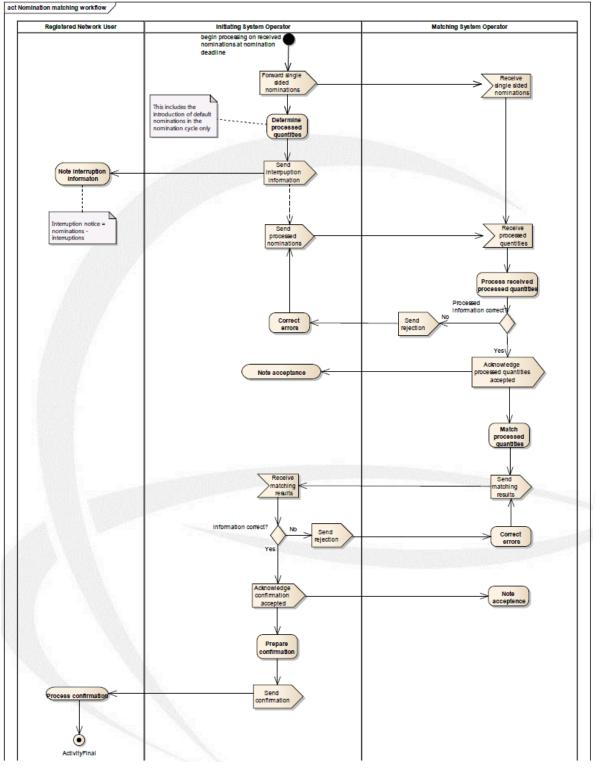


Figure 5: Nomination process workflow

The active Transmission System Operator then transmits all single sided nominations to the passive Transmission System Operator within 15 minutes after the nomination deadline in order to facilitate processing by the passive Transmission System Operator.

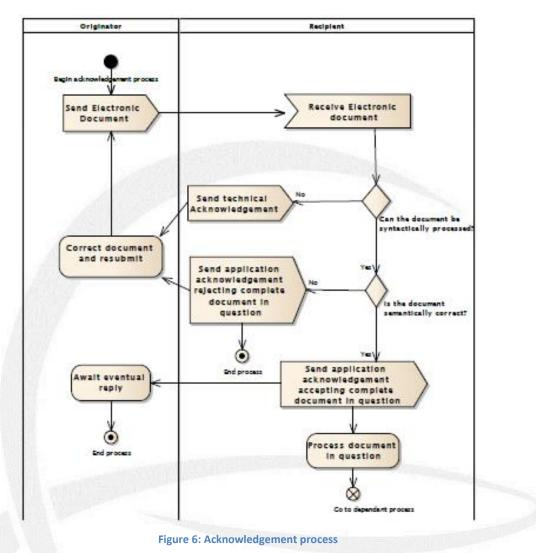


- Once the nominations have been accepted, they are processed by the Transmission SystemOperators in order to ensure that they comply with local market rules.
- If either Transmission System Operator has to carry out an interruption this information isprovided to the Registered Network User for information.
- 385 Once all nominations have been processed, the Initiating Transmission System Operator 386 transmits the processed results and optionally the nominations to the Matching 387 Transmission System Operator.
- All the processed quantities received from the Initiating Transmission System Operator are
 matched with all the processed quantities established by the Matching Transmission System
 Operator.
- Any differences in the matching process have a basic rule applied (in general the lesser values rule). The final confirmed quantities are then transmitted by the Matching Transmission System Operator to the Initiating Transmission System Operator. This includes the quantities processed by the Matching Transmission System Operator and optionally all the nominations received.
- The Initiating and Matching Transmission System Operators then confirm to their respectiveRegistered Network Users the results of the matching process.
- 398 **3.4.3** General Acknowledgement process

399 **3.4.3.1** Business process definition

- The acknowledgment business process is generic and can be used in all the energy marketbusiness processes at two levels:
- System level: To detect syntax errors (parsing errors, etc.);
- Application level: To detect semantic errors (invalid data, wrong process, etc.).
- 404 If there is a problem encountered at the first level, then a technical acknowledgement may405 be sent to inform the originator of the problem.
- 406 If errors are encountered at the second level or if the application can successfully process
- 407 the information, then an application acknowledgement may be sent to inform the issuer of408 the situation.





410

411 **3.4.3.2** Technical acknowledgment

412 A technical acknowledgement occurs when an electronic document is received that cannot 413 be correctly processed for submission to the application. Such an error could occur for 414 example whenever the XML parser cannot correctly parse the incoming document. Other 415 instances could be the incapacity to correctly identify the issuer of the document in relation 416 to the process requested.

In such a case a technical acknowledgement can be sent to the document issuer providing
the information that the XML document in question cannot be correctly processed by the
system.

420 **3.4.3.3** Application acknowledgment

421 Within each business process of the gas market, business rules are to be defined stating

422 whether or not an application acknowledgment is to be sent upon reception of an electronic

423 document.



- In particular, where the originator is in the role of a Transmission System Operator and the recipient is in a "market participant" type role, all electronic documents sent by entities in the role of a Transmission System Operator shall be considered as received and correct, and the acknowledgement process is not required unless an acknowledgment document is required for a specific purpose.
- Otherwise, upon reception, checks are to be carried out at the application level to assess
 that the received document can be correctly processed by the application. The issuer is
 informed that:
- Its document, that is stated as valid after this verification, is ready to be processed by
 the reception of an acknowledgement document accepting the complete document
 in question;
- Its document is rejected for processing by the reception of an acknowledgement document rejecting the complete document in question with details on the level of errors.



438 **3.5** Information model requirements

439 The following information requirements have been identified as the essential business 440 information that needs to be catered for in the relevant information exchanges. They are

441 outlined in the paragraphs below.

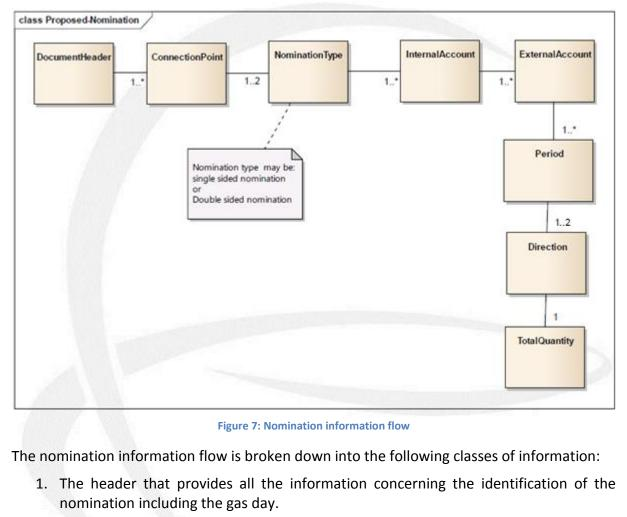
443 444

445

446

447

442 3.5.1 Nomination information flow



- 448448 2. The Connection Point that identifies the connection point identification. Multiple449 connection points are permitted per nomination.
- 450 3. The Nomination Type indicating whether the nomination for the connection point is451 single sided or double sided.
- 4. The Internal Account that identifies the account of the submitting Registered
 453 Network User that is managed by the Transmission System Operator receiving the
 454 nomination (Article 16.3 of BAL NC). There may be multiple internal accounts for a
 455 given connection point. An internal account must have the identification of the
 456 Transmission System Operator that provides the code.



- 5. The External Account that identifies the account of the counterpart Registered
 Network User that is managed by the counterpart System Operator (Article 13(4) of
 NC BAL). There may be many external accounts for a given internal account. An
 external account must have the identification of the Transmission System Operator
 that provides the code.
- 462
 6. The Period that identifies the time period for which the information provided relates
 463 (Article 13(5) of NC BAL). A time period may only relate to a gas day in the case of
 464 standard nominations (Article 13(6) of NC BAL). The management of any other period
 465 is outside the scope of this specification. A time period may be expressed as a
 466 complete gas day or as a number of parts of the gas day (e.g 24 hours).
- 467 7. The Direction that identifies whether the nomination provided is an input or an468 output to the area of the Transmission System Operator.
- 469 8. The Total Quantity being nominated.

470 Note: for a given connection point the value of the internal account combined with
471 the value of the external account shall only appear once per flow direction. As
472 defined in 3.3.2, the Transmission System Operators at a connection point may
473 decide to allow Registered Network Users to submit nomination requests on both
474 directions of the gas flow or to submit the net nomination requests.

475 3.5.2 Interruption information flow

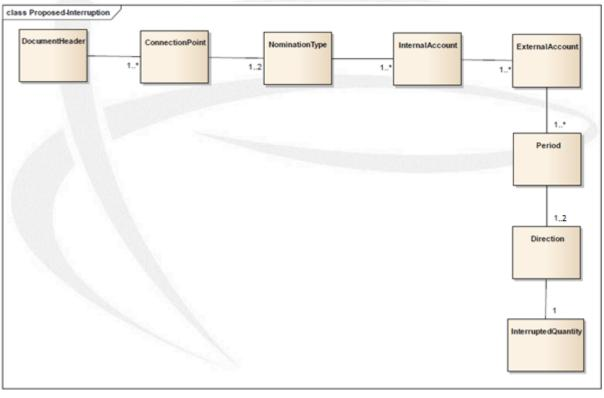


Figure 8: Interruption information flow

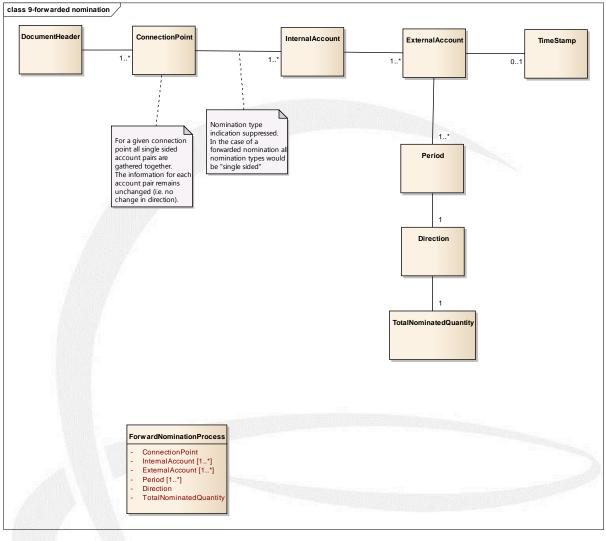


The optional interruption information flow is only provided if an interruption occurs against the Registered Network Users nomination. It is transmitted as soon as possible after the interruption is identified by the interrupting transmission system operator to its respective registered network user, irrespective of whether a single sided or double sided nomination was initially submitted. It is only transmitted once in the nomination cycle. It can occur that it does not represent the final processed value that is submitted to a Matching Transmission System Operator.

- 485 The interruption information flow is broken down into the following classes of information:
- 486486487487487487487
- 488488489489are permitted per interruption.
- 490 3. The Nomination Type indicating whether the interruption for the connection point491 affects a single sided or double sided nomination.
- 492
 4. The Internal Account that identifies the account of the submitting Registered
 493
 493 Network User that is managed by the Transmission System Operator that has applied
 494 the interruption. There may be multiple internal accounts for a given connection
 495 point. An internal account must have the identification of the Transmission System
 496 Operator that provides the code.
- 5. The External Account that identifies the account of the counterpart Registered
 Network User that is managed by the counterpart Transmission System Operator.
 There may be many external accounts for a given internal account. An external
 account must have the identification of the Transmission System Operator that
 provides the code.
- 502 6. The Period that identifies the time period that has been specified in the nomination.
- 5037. The Direction that identifies whether the nomination provided is an input or an504 output to the area of the Transmission System Operator.
- 5058. The Quantity which reflects the value expressed in the nomination but reduced in506compliance with the interruption.
- 507 9. Interruption type (optional) providing optional information by the Transmission
 508 System Operator on the type and the reasoning of an interruption.



509 3.5.3 Forward nomination flow



510 511

Figure 9: Forward nomination flow

512 In the case of a single sided nomination, it is necessary that this information is forwarded to 513 the passive Transmission System Operator by the active Transmission System Operator, in 514 order to enable the information to be processed. The information flow is broken down into 515 the following classes of information:

- The Header that provides all the information concerning the identification of the
 single sided nomination including the gas day.
- The Connection Point that identifies the connection point identification. If agreed by
 the involved Transmission System Operators, multiple connection points are
 permitted per nomination request.
- The Internal Account that identifies the account of the submitting Registered
 Network User that is managed by the forwarding Transmission System Operator.
 There may be multiple internal accounts for a given connection point. An internal



- 524account must have the identification of the Transmission System Operator that525provides the code.
- 526
 4. The External Account that identifies the account of the counterpart Registered
 527
 528
 528
 529
 529
 4. The External Account that identifies the account of the counterpart Registered
 529
 520
 521
 522
 523
 524
 525
 526
 527
 528
 529
 528
 529
 529
 529
 520
 520
 520
 521
 522
 523
 524
 525
 526
 527
 527
 528
 528
 529
 529
 529
 528
 529
 529
 529
 520
 520
 520
 521
 521
 522
 522
 522
 523
 524
 525
 525
 526
 527
 527
 528
 529
 528
 529
 529
 529
 529
 529
 529
 520
 520
 520
 521
 521
 522
 522
 522
 523
 524
 524
 525
 525
 526
 527
 527
 528
 528
 529
 528
 529
 528
 529
 528
 529
 528
 529
 528
 529
 529
 528
 529
 528
 529
 528
 529
 528
 529
 528
 529
 528
 529
 528
 529
 528
 529
 528
 529
 528
 529
 528
 529
 528
 529
 528
 529
 528
 529
 528
 529
 528
 529
 528
 529
 528
 528
 529
 528
 528
 528
 528
 528
 528
 528
 528
 529
 528
 528
- 5. If applicable, the time stamp that identifies the point of time at which the initial single sided nomination was received by the active transmission system operator.
- 532 6. The Period that identifies the time period for which the information provided relates.
 533 A time period may only relate to a gas day in the case of standard nominations. The
 534 management of any other period is outside the scope of this specification. A time
 535 period may be expressed as a complete gas day or as a number of parts of the gas
 536 day (e.g 24 hours).
- 537 7. The Direction that identifies whether the nomination provided is an input or an538 output to the area of the Transmission System Operator forwarding the nomination.
- 539 8. The Total nominated Quantity being nominated.

540 **3.5.4** Matching submission information flow

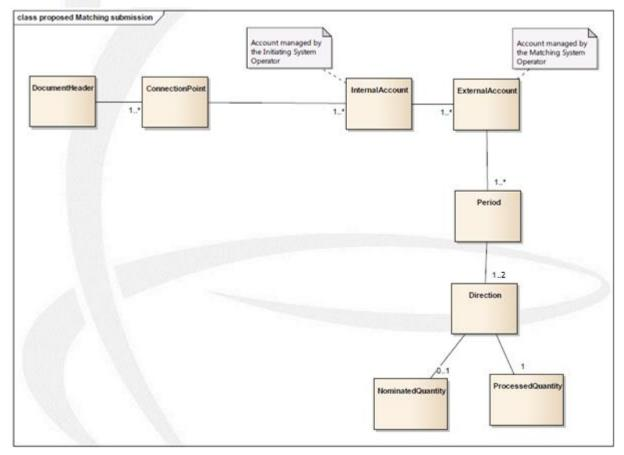


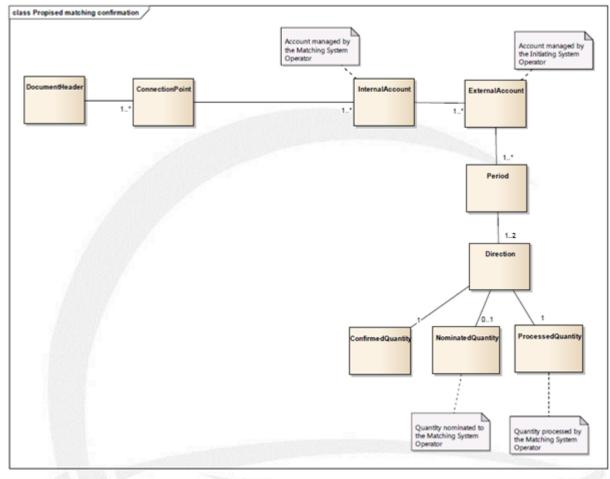


Figure 10: Matching information flow

543 A matching information flow contains the processed values of nominations received by the 544 Initiating Transmission System Operator. It may contain the quantity nominated by the 545 Registered Network User.

- 546 The matching information flow is broken down into the following classes of information:
- The Header that provides all the information concerning the identification of the
 matching flow including the gas day.
- The Connection Point that identifies the connection point. Multiple connection points are permitted per matching information flow.
- 5513. The Internal Account that identifies the account of the submitting Registered552Network User that is managed by the Initiating Transmission System Operator. There553may be multiple internal accounts for a given connection point. An internal account554must have the identification of the Transmission System Operator that provides the555code.
- 556
 4. The External Account that identifies the account of the counterpart Registered
 557
 558
 558
 559
 560
 560
- 5. The Period that identifies the time period as identified in the nomination flow.
- 562 6. The Direction that identifies whether the nomination provided is an input or an563 output to the area of the Initiating Transmission System Operator.
- 5645657. The Nominated Quantity represents the quantity nominated by the Registered565 Network User and may optionally be provided.
- 566 8. The Processed Quantity which represents the quantity as processed by the Initiating
 567 Transmission System Operator.





568 3.5.5 Matching results information model

569 570

Figure 11: Nomination confirmation information flow

571 When the Matching Transmission System Operator terminates the matching process the 572 matching results are transmitted to the Initiating Transmission System Operator.

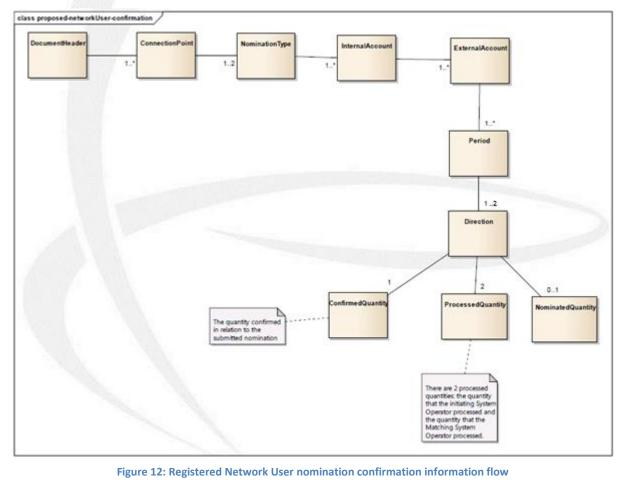
- 573 The matching results information flow is broken down into the following classes of 574 information:
- 5751. The Header that provides all the information concerning the identification of the576matching results flow including the gas day.
- The Connection Point that identifies the connection point. Multiple connection points
 are permitted per matching results information flow.
- 5793. The Internal Account that identifies the account of the submitting Registered580Network User that is managed by the Matching Transmission System Operator. There581may be multiple internal accounts for a given connection point. An internal account582must have the identification of the Transmission System Operator that provides the583code.



- 5844. The External Account that identifies the account of the counterpart Registered585Network User that is managed by the Initiating Transmission System Operator. There586may be many external accounts for a given internal account. An external account587must have the identification of the Transmission System Operator that provides the588code.
- 5. The Period that identifies the time period as identified in the nomination flow.
- 590 6. The Direction that identifies whether the nomination provided is an input or an 591 output to the area of the Matching Transmission System Operator.
- 592 7. The Confirmed Quantity for the nomination.

- 593 8. The Nominated Quantity that has been received by the Matching Transmission594 System Operator may optionally be provided.
- 595 9. The Processed Quantity that has been carried out by the Matching Transmission 596 System Operator.

597 3.5.6 Registered Network User confirmation information flow





This information flow is provided by the Transmission System Operators to the Registered
 Network Users to confirm the quantities that will be taken into consideration in the
 Registered Network User nominations.

- The nomination confirmation information flow is broken down into the following classes of information:
- 1. The Header that provides all the information concerning the identification of thenomination confirmation flow and relates it to the nomination including the gas day.
- 607 2. The Connection Point that identifies the connection point. Multiple connection points608 are permitted per nomination confirmation information flow.
- 3. The Nomination Type indicating whether the information concerns a single sided ordouble sided nomination
- 611
 4. The Internal Account that identifies the account of the Registered Network User to
 612 whom the confirmation is being sent that is managed by the Transmission System
 613 Operator transmitting the nomination confirmation. There may be multiple internal
 614 accounts for a given connection point. An internal account must have the
 615 identification of the Transmission System Operator that provides the code.
- 5. The External Account that identifies the account of the counterpart Registered
 Network User that is managed by the counterpart Transmission System Operator.
 There may be many external accounts for a given internal account. An external
 account must have the identification of the Transmission System Operator that
 provides the code.
- 6. The Period that identifies the time period as identified in the nomination flow.
- 622 7. The Direction that identifies whether the nomination provided is an input to the623 System Operator area or whether it is an output.
- 8. The Confirmed Quantity in relation to the quantity nominated. Each Transmission
 System Operator shall provide the confirmed nominations to its submitting
 Registered Network User. Where the Registered Network User submits single sided
 nominations, he may also inform the counter party of the results.
- 628 9. The Processed Quantities that have been calculated by both Transmission System629 Operators.
- 10. The Nominated Quantity that had been submitted by the counter party Registered
 Network User. This information is optionally provided if it has been provided by the
 relevant Transmission System Operator. If the Registered Network User had
 submitted a single sided nomination this information is not provided.





634 **3.6 Definitions of the attributes used in all the models**

635 Definitions originating from the NC CAM, NC BAL and NC INT will be reviewed as soon as the636 document has been finalized.

Name	Description
Nomination request	refers to a set of nominations submitted by a Registered Network User.
Interconnection point (also termed Connection Point)	means a physical or virtual point connecting adjacent entry-exit systems or connecting an entry-exit system with an interconnector, in so far as these points are subject to booking procedures by network users (origin: NC CAM)
Period	Start time and end time of the gas flow for which the nomination or re-nomination is submitted. (A period concerns one gas day according to Article 13(5) of NC BAL).
Transmission System Operator	Also termed "TSO" and is defined in Article 2(4) of the Directive or the entity responsible for keeping the transmission network in balance in accordance with and to the extent defined under the applicable National Rules.
Processed quantity	Means the quantity of gas that the TSO is scheduling for flow, which takes into account the Network User's nomination (respectively re-nomination), contractual conditions and the capacity as defined under the relevant transport contract
Network User's Counterparty	means the Network User who delivers gas to or receives gas from a Network User at an Interconnection Point.
Gas Day	means the period from 5:00 to 5:00 UTC or, when daylight saving time is applied, from 4:00 to 4:00 UTC (origin: NC CAM).
Internal Account	Network user identification or, if applicable, its balancing portfolio



	identification(Article 13(3) of NC BAL).		
External Account	Network user's counterparty identification or, if applicable, its balancing portfolio identification; (Article 13(4) of NC BAL).		
Direction	The indication of whether a gas flow is an input or an output in respect to the Transmission System Operator area where the information is being submitted.		
	In all messages exchanged between Transmission System Operators, each Transmission System Operator declares Input and Output in relation to their system (for instance: Input quantities sent from TSO1 to TSO2 will become Output quantities in the corresponding ICT system of TSO 2 and vice versa).		
Nomination Type	An indication whether a nomination is single sided or double sided.		
Single sided nomination	A nomination that is submitted by a Registered Network user on behalf of both involved parties to only one Transmission System Operator.		
	A single sided nomination can be received by one or the other Transmission System Operators as bilaterally agreed by them. The receiver of the single-sided nomination is referred to as 'active' Transmission System Operator while the adjacent party is referred to as 'passive' Transmission System Operator. Whether a Transmission System Operator is active or passive in the process of handling single-sided nominations is independent from the initiating or matching role being played. If the Transmission System Operators agree then network users can decide themselves which Transmission System Operator will receive a single-sided nomination		

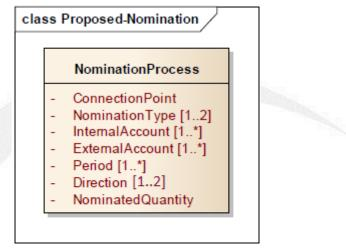


Double sided nomination	A nomination that is submitted by both Registered Network Users to their respective Transmission System Operators.
Initiating Transmission System Operator	means the transmission system operator initiating the matching process by sending necessary data to the Matching Transmission System Operator.
Matching Transmission System Operator	means the Transmission System Operator performing the matching process and sending the result to the Initiating Transmission System Operator.
Nominated quantity	means a quantity of gas nominated by a network user for exchange on an interconnection point with a network user for a gas day D.
Confirmed quantity	means the quantity of gas confirmed by a TSO to be scheduled or rescheduled to flow on Gas Day D. At an Interconnection Point, the Confirmed Quantity(-ies) will take into account Processed Quantity(-ies) and the matching process used for comparing and aligning the requested gas quantity to be transported by Network Users at both sides of an Interconnection Point.



638 3.7 Requirements per process

639 **3.7.1** Nomination process



640

641

Figure 13: Nomination process information requirements

Note 1: wherever the indication [0..*] appears against an attribute this signifies that the attribute in question is optional. For example, the attribute "InternalAccount [0..*]" is not used in the case of ultimate users. The indication [1..*] means that at least one occurrence of the information must be present.

646 Note 2: The information outlined in the class diagram does not represent any structural 647 constraints. It only represents the information requirements for a given information flow.

648 **3.7.2** Forward nomination process

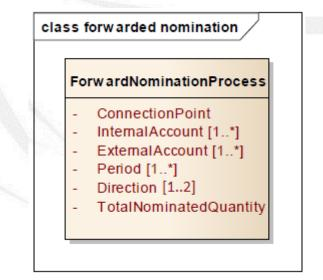
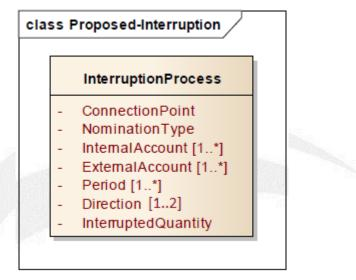


Figure 14: Forwarded nomination information requirements



651 3.7.3 Interruption process

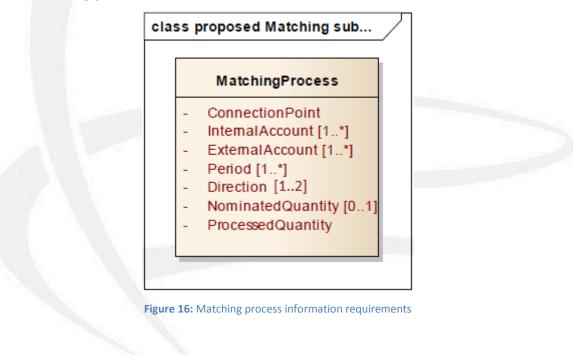


652

653

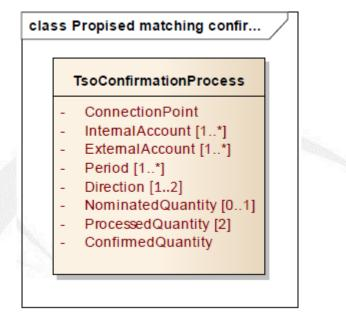
655 656 Figure 15: Interruption process information requirements

654 3.7.4 Matching process





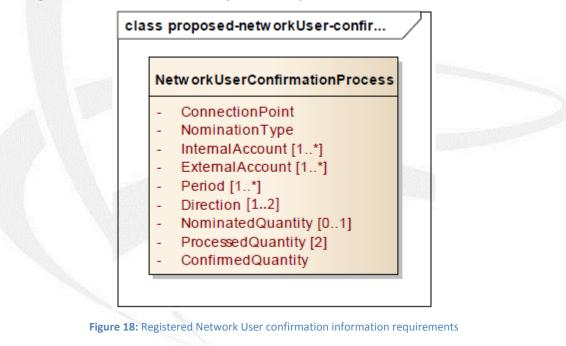
657 **3.7.5 Matching Transmission System Operator confirmation process**



658 659

Figure 17: TSO confirmation process information requirements

660 **3.7.6** Registered Network User confirmation process



663



664 **4** Reference documents

Document	Status	Date of last status change	Link
Commission Regulation (EU) No 984/2013 establishing a Network Code on Capacity Allocation Mechanisms in Gas Transmission Systems	In force	14 October 2013	<u>Link</u>
Commission regulation (EU) 312/2014 establishing a Network Code on Gas Balancing of Transmission Networks	In force	26 March 2014	<u>Link</u>
Network Code on Interoperability and Data Exchange	Publication in official Journal pending		<u>Link</u>