

ENTSOG AS4 Profile

Version 3.5 – 2016-03-28

1



Disclaimer

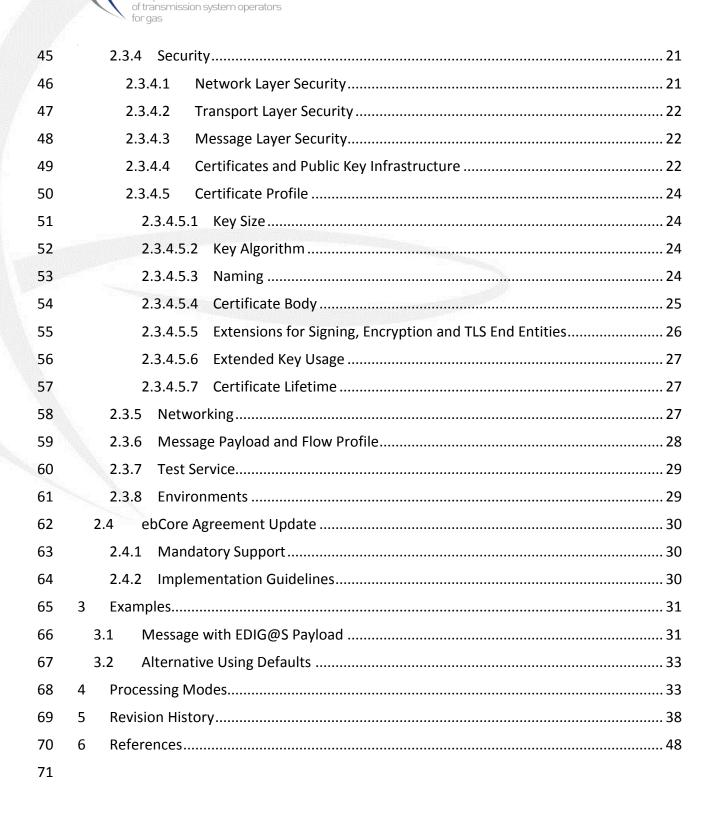
- 4 This document provides only specific technical information given for indicative purposes
- 5 and, as such, it can be subject to further modifications. The information contained in the
- 6 document is non-exhaustive as well as non-contractual in nature and closely connected with
- 7 the completion of the applicable process foreseen by the relevant provisions of Commission
- 8 Regulation (EU) 2015/703 of 30 April 2015 establishing a network code on interoperability
- 9 and data exchange rules.

3

- 10 No warranty is given by ENTSOG in respect of any information so provided, including its
- 11 further modifications. ENTSOG shall not be liable for any costs, damages and/or other losses
- 12 that are suffered or incurred by any third party in consequence of any use of -or reliance on-
- 13 the information hereby provided.



14	Table of contents
15	1 Introduction5
16	2 AS4 Profile6
17	2.1 AS4 and Conformance Profiles6
18	2.1.1 AS4 Standard6
19	2.1.2 AS4 ebHandler Conformance Profile6
20	2.2 ENTSOG AS4 ebHandler Feature Set
21	2.2.1 Messaging Model
22	2.2.2 Message Pulling and Partitioning
23	2.2.3 Message Packaging9
24	2.2.3.1 UserMessage
25	2.2.3.2 Payloads
26	2.2.3.3 Message Compression
27	2.2.4 Error Handling
28	2.2.5 Reliable Messaging and Reception Awareness
29	2.2.6 Security
30	2.2.6.1 Transport Layer Security
31	2.2.6.2 Message Layer Security
32	2.2.7 Networking
33	2.2.8 Configuration Management
34	2.3 Usage Profile
35	2.3.1 Message Packaging15
36	2.3.1.1 Party Identification15
37	2.3.1.2 Business Process Alignment16
38	2.3.1.2.1 Service
39	2.3.1.2.2 Action
40	2.3.1.2.3 Role
41	2.3.1.2.4 ENTSOG AS4 Mapping Table19
42	2.3.1.3 Message Correlation
43	2.3.2 Agreements
44	2.3.3 MPC



european network



72 1 Introduction

97

profile.

73 COMMISSION REGULATION (EU) 2015/703 of 30 April 2015 establishing a network code on 74 interoperability and data exchange rules published on 30 April 2015 by the European 75 Commission (EC) specifies that "The following common data exchange solutions shall be used 76 [for the communication] protocol: AS4" [CR2015/703] for document-based exchanges. This 77 document defines an ENTSOG AS4 Profile that aims to support cross-enterprise collaboration 78 in the gas sector using secure and reliable exchange of business documents based on the AS4 79 standard [AS4]. This is done by providing an ENTSOG AS4 ebHandler profile and a usage profile 80 for the AS4 communication protocol that allow actors in the gas sector to deploy AS4 81 communication platforms in a consistent and interoperable way. This document also specifies 82 a mechanism to manage certificate exchanges and updates for AS4 using ebCore Agreement 83 Update [AU]. The main goals of this profile are to: 84 85 Support exchange of EDIG@S XML documents and other payloads. Support business processes of Transmission System Operators for gas, such as Capacity 86 Allocation Mechanism [CAM] and Nomination [NOM], as well as future business 87 88 processes. Leverage experience gained with other B2B protocols in the gas sector, such as AS2 as 89 90 described in the EASEE-gas implementation guide [EGMTP]. 91 Provide security guidance based on state-of-the-art best practices, following recommendations for "near term" (defined as "at least ten years") future system use 92 [ENISA13,ENISA14]. 93 Provide suppliers of AS4-enabled B2B communication solutions with guidance 94 95 regarding the required AS4 functionality. 96 Facilitate management and exchange of certificates for AS4 by users deploying the •

98 This profile adopts document conventions common in technical specifications for Internet 99 protocols and data formats. The key words "MUST", "MUST NOT", "REQUIRED", "SHALL", 100 "SHALL", "NOT", "SHOULD", "SHOULD NOT", "RECOMMENDED", "MAY", and "OPTIONAL" in

101 this document are to be interpreted as described in [RFC2119].



102 2 <u>AS4 Profile</u>

103 This specification defines the ENTSOG AS4 profile as the selection of a specific conformance 104 profile of the AS4 standard [AS4], which is profiled further for increased consistency and 105 ease of configuration, and an AS4 Usage Profile that defines how to use a compliant 106 implementation for gas industry document exchange. Section 2.1 describes the AS4 107 ebHandler Conformance Profile, of which this profile is an extended subset. Section 2.2 108 describes the feature set that conformant products are REQUIRED to support. Section 2.3 is 109 a usage guide that describes configuration and deployment options for conformant 110 products. Section 2.4 describes how certificates for use with AS4 configurations for this 111 profile can be exchanged and managed using ebCore Agreement Update [AU].

112 2.1 AS4 and Conformance Profiles

113 **2.1.1 AS4 Standard**

114 This ENTSOG AS4 profile is based on the AS4 Profile of ebMS 3.0 Version 1.0. OASIS Standard

- 115 [AS4]. AS4 itself is based on other standards, in particular on OASIS ebXML Messaging
- Services Version 3.0: Part 1, Core Features OASIS Standard [EBMS3], which in turn is based
- 117 on various Web Services specifications.
- 118 The OASIS Technical Committee responsible for maintaining the AS4, ebMS 3.0 Core and
- 119 other related specifications is tracking and resolving issues in the specifications, which it
- 120 intends to publish as a consolidated Specification Errata. Implementations of the ENTSOG
- 121 AS4 Profile SHOULD track and implement resolutions at <u>https://tools.oasis-</u>
- 122 open.org/issues/browse/EBXMLMSG.

123 2.1.2 AS4 ebHandler Conformance Profile

- 124 The AS4 standard [AS4] defines multiple conformance profiles, which define specific
- 125 functional subsets of the version 3.0 ebXML Messaging, Core Specification [EBMS3]. A
- 126 conformance profile corresponds to a class of compliant applications. This version of the
- 127 ENTSOG AS4 Profile is based on an extended subset of the **AS4 ebHandler Conformance**
- 128 **Profile** and a Usage Profile. It aims to support business processes such as Capacity Allocation
- 129 Mechanism [CAM] and Nomination [NOM], in which documents are to be transmitted
- 130 securely and reliably to Receivers with a minimal delay.

131 2.2 ENTSOG AS4 ebHandler Feature Set

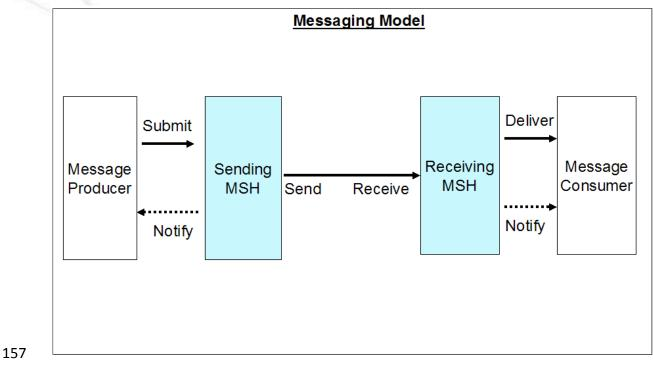
- 132 The ENTSOG AS4 feature set is, with some exceptions, a subset of the feature set of the AS4
- 133 ebHandler Conformance Profile. This section selects specific options in situations where the
- 134 AS4 ebHandler provides more than one option. This section is addressed to providers of AS4
- products and can be used as a checklist of features to be provided in AS4 products. The
- 136 structure of this chapter mirrors the structure of the ebMS3 Core Specification [EBMS3].
- 137 Compared to the AS4 ebHandler Conformance Profile, this profile adds, or updates, some
- 138 functionality:



- There is an added recommendation to support the Two Way Message Exchange
 Pattern (MEP) (cf. section 2.2.1).
- Transport Layer Security processing, if handled in the AS4 handler, is profiled (cf. section 2.2.6.1).
- Algorithms specified for securing messages at the Message Layer are updated to current guidelines (cf. section 2.2.6.2).
- 145 It also relaxes some requirements:
- Support for **Pull** mode in AS4 will only be REQUIRED when business processes
 determine that **Pull** mode exchanges are necessary (cf. section 2.2.2).
- All payloads are exchanged in separate MIME parts (cf. section 2.2.3.2).
- Asynchronous reporting of receipts and errors is not REQUIRED (cf. sections 2.2.4, 2.2.5).
- WS-Security support is limited to the X.509 Token Profile (cf. section 2.2.6.2).

152 2.2.1 Messaging Model

- 153 This profile constrains the channel bindings of message exchanges between two AS4
- 154 Message Service Handlers (MSHs), one of which acts as Sending MSH and the other as the
- 155 Receiving MSH. The following diagram (from [EBMS3]) shows the various actors and 156 operations in message exchange:



158 Figure 1 AS4 Messaging Model



159 Business applications or middleware, acting as Producer, Submit message content and 160 metadata to the Sending MSH, which packages this content and sends it to the Receiving 161 MSH of the business partner, which in turn *Delivers* the message to another business 162 application that Consumes the message content and metadata. Subject to configuration, 163 Sending and Receiving MSH may Notify Producer or Consumer of particular events. Note that 164 there is a difference between Sender and Initiator. For Push exchanges, the Sending MSH 165 initiates the transmission of the message. For **Pull** exchanges, the transmission is initiated by 166 the Receiving MSH.

The AS4 ebHandler Conformance Profile is the AS4 conformance profile that provides
 support for Sending and Receiving roles using **Push** channel bindings. Support is REQUIRED
 for the following Message Exchange Pattern:

- One Way / Push
- 171 For **PMode.MEP**, support is therefore REQUIRED for the following values:
- 172 http://docs.oasis-open.org/ebxml-msg/ebms/v3.0/ns/core/200704/oneWay

While the AS4 ebHandler does not require support for the Two-Way MEP, support for this MEP may be added in future versions of this ENTSOG AS4 profile (see section 2.3.1.3). A message handler that supports Two Way MEPs allows the Producer submitting a message unit to set the optional *RefToMessageId* element in the *MessageInfo* section in support of request-response exchanges. For **PMode.MEP**, support is therefore RECOMMENDED for the following value:

- 179 http://docs.oasis-open.org/ebxml-msg/ebms/v3.0/ns/core/200704/twoWay
- 180 For **PMode.MEPbinding**, support is REQUIRED for:
- 181 http://docs.oasis-open.org/ebxml-msg/ebms/v3.0/ns/core/200704/push
- 182 Note that these values are identifiers only and do not resolve to content on the OASIS site.
- 183 **2.2.2 Message Pulling and Partitioning**

Business processes currently under consideration for this version of this profile are time critical and considered only supported by the **Push** channel binding, because it allows the
 Sender to control the timing of transmission of the message. Future versions of this profile
 MAY also support business processes with less time-critical timing requirements. These
 future uses could benefit from the ebMS3 **Pull** feature. For **PMode.MEPbinding**, applications
 SHOULD therefore also support:

- 190 *http://docs.oasis-open.org/ebxml-msg/ebms/v3.0/ns/core/200704/pull*
- 191 This allows implementations of this profile to also support the following Message Exchange192 Patterns:
- 193 One Way / Pull
- 194 Two Way / Push-and-Pull



- 195 Two Way / Pull-and-Push
 - Two Way / Pull-and-Pull

197 Note that any compliant AS4 ebHandler is REQUIRED to support the first of these options.
198 That requirement is relaxed in this profile. The other three options combine Two Way
199 exchanges (see section 2.2.1) with the **Pull** feature.

200 2.2.3 Message Packaging

The AS4 message structure (see Figure 2) provides a standard message header that
 addresses B2B requirements and offers a flexible packaging mechanism based on SOAP and
 MIME enveloping. Dashed line style is used for optional message components.

HTTP Envelope	MIME Envelope			
MIME Part				
SOAP 1.2 Envelope				
SOAP Header				
eb:Messaging eb:UserMessage				
eb:MessageInfo				
eb:PartyInfo				
eb:CollaborationInfo				
eb:MessageProperties				
eb:PayloadInfo				
wsse:Security				
Empty SOAP 1.2 Body				
MIME Part (Compressed, Si	gned, Encrypted Document)			
MIME Part(s) (Compressed	, Signed, Encrypted Attachments)			

204

196

205 Figure 2 AS4 Message Structure

206 The SOAP envelope SHOULD be encoded as UTF-8 (see [EBMS3], section 5.1.2.5). If the SOAP

- 207 envelope is correctly encoded in UTF-8 and the character set header is set to UTF-8,
- 208 receivers MUST support the presence of the Unicode Byte Order Mark (BOM; see [BP20],
- 209 section 3.1.2).



210 **2.2.3.1** UserMessage

- 211 AS4 defines the ebMS3 Messaging SOAP header, which envelopes UserMessage XML
- structures, which provide business metadata to exchanged payloads. In AS4, ebMS3
- 213 messages other than receipts or errors carry a single UserMessage. The ENTSOG AS4 profile
- 214 follows the AS4 ebHandler Conformance Profile in requiring full configurability for "General"
- and "BusinessInfo" P-Mode parameters as per sections 2.1.3.1 and 2.1.3.3 of [AS4].
- A compliant product MUST allow the Producer, when submitting messages, to set a value for
- 217 AgreementRef, to select a particular P-Mode. A compliant product, acting as Receiver, MUST
- 218 take the value of the AS4 **AgreementRef** header into account when selecting the applicable
- 219 P-Mode. It MUST be able to send and receive messages in which the optional pmode
- 220 attribute of AgreementRef is not set.
- 221 The ebMS3 and AS4 specifications do not constrain the value of **MessageId** beyond
- 222 conformance to the Internet Message Format [RFC2822], which requires the value to be
- 223 unique. It is RECOMMENDED that the value be universally unique. Products can do this by
- including a UUID string in the *id-left* part of the identifier set using randomly (or pseudo-
- 225 randomly) chosen values.
- As in the AS4 ebHandler profile, support for **MessageProperties** is REQUIRED in this profile.

227 2.2.3.2 Payloads

- 228 Section 5.1.1 of the ebMS3 Core Specification [EBMS3] requires implementations to process
- 229 both non-multipart (simple SOAP) messages and multipart (SOAP-with-attachments)
- 230 messages, and this is a requirement for the AS4 ebHandler Conformance Profile. Due to the
- 231 mandatory use of the AS4 compression feature in this profile (see section 2.2.3.3), XML
- payloads MAY be converted to binary data, which is carried in separate MIME parts and not
- in the SOAP Body. AS4 messages based on this profile always have an empty SOAP Body.
- The ebMS3 mechanism of supporting "external" payloads via hyperlink references (as
- 235 mentioned in section 5.2.2.12 of [EBMS3]) MUST NOT be used.

236 2.2.3.3 Message Compression

- The AS4 specification defines payload compression as one of its additional features. Payloadcompression is a useful feature for many content types, including XML content.
- The parameter PMode[1].PayloadService.CompressionType MUST be set to the value application/gzip. (Note that GZIP is the only compression type currently supported in AS4).
- 242 Mandatory use of the AS4 compression feature is consistent with current practices for gas
- 243 B2B data exchange, such as the EASEE-gas AS2 profile [EGMTP]. Compressed payloads are in
- 244 separate MIME parts.



245 **2.2.4 Error Handling**

This profile specifies that errors MUST be reported and transmitted synchronously to theSender and SHOULD be reported to the Consumer.

- The parameter PMode[1].ErrorHandling.Report.AsResponse MUST be set to the value *true*.
- The parameter PMode[1].ErrorHandling.Report.ProcessErrorNotifyConsumer
 SHOULD be set to the value *true*.

252 2.2.5 Reliable Messaging and Reception Awareness

- This profile specifies that non-repudiation receipts MUST be sent synchronously for eachmessage type.
- The parameter PMode[1].Security.SendReceipt.NonRepudiation MUST be set to the value *true*.
- The parameter PMode[1].Security.SendReceipt.ReplyPattern MUST be set to the value *Response*.
- This profile requires the use of the AS4 Reception Awareness feature. This feature provides a built-in *Retry* mechanism that can help overcome temporary network or other issues and detection of message duplicates.
- The parameter **PMode[1].ReceptionAwareness** MUST be set to *true*.
- 263 The parameter **PMode[1].ReceptionAwareness.Retry** MUST be set to *true*.
- The parameter PMode[1].ReceptionAwareness.DuplicateDetection MUST be set to
 true.
- 266 The parameters **PMode[1].ReceptionAwareness.Retry.Parameters** and related
- 267 **PMode[1].ReceptionAwareness.DuplicateDetection.Parameters** are sets of parameters
- 268 configuring retries and duplicate detection. These parameters are not fully specified in [AS4]
- and implementation-dependent. Products MUST support configuration of parameters forretries and duplicate detection.
- 271 Reception awareness errors generated by the Sender MUST be reported to the Submitting272 application:
- The parameter PMode[1].ErrorHandling.Report.MissingReceiptNotifyProducer
 MUST be set to *true*.
- The parameter PMode[1].ErrorHandling.Report.SenderErrorsTo MUST NOT be set.
 There is no support for reporting sender errors to a third party.

277 2.2.6 Security

- AS4 message exchanges can be secured at multiple communication layers: the network
- 279 layer, the transport layer, the message layer and the payload layer. The first and last of these
- are not normally handled by B2B communication software and therefore out of scope for



- this section. Transport layer security is addressed, even though its functionality MAY beoffloaded to another infrastructure component.
- 283 This section provides parameter settings based on multiple published sets of best practices.
- 284 It is noted that after publication of this document, vulnerabilities may be discovered in the
- security algorithms, formats and exchange protocols specified in this section. Such
- 286 discoveries SHOULD lead to revisions to this specification.
- **N.B.** Following consultation with ENISA The algorithm requirements will change from
 recommended to mandatory in a future approved version of the profile.

289 2.2.6.1 Transport Layer Security

- 290 When using AS4, Transport Layer Security (TLS) is an option to provide message
- confidentiality and authentication. Server authentication, using a server certificate, allowsthe client to make sure the HTTPS connection is set up with the right server.
- When a message is pushed, the Sender authenticates Recipient's server to which the
 message is pushed
- When a message is pulled, the Receiver authenticates Sender's server from which the message is pulled
- Guidance on the use of Transport Layer Security is published in the ENISA Algorithms, Key
 Sizes and Parameters Reports [ENISA13,ENISA14] and in a Mindest-standard of the Federal
 Office for Information Security (BSI) in Germany [BSITLS]. If TLS is handled by the AS4
 message handler (and not offloaded to some infrastructure component), then:
- TLS server authentication is REQUIRED.
- It MUST be possible to configure the accepted TLS version(s) in the AS4 message handler. The ENISA and BSI reports state that TLS 1.0 and TLS 1.1 SHOULD NOT be used in new applications. Older versions such as SSL 2.0 [RFC6176] and SSL 3.0 MUST NOT be used. Products compliant with this profile MUST therefore at least support TLS 1.2 [RFC5246].
- It MUST be possible to configure accepted TLS cipher suites in the AS4 message handler. IANA publishes a list of TLS cipher suites [TLSSP], only a subset of which the ENISA Report considers future-proof (see [ENISA13], section 5.1.2). Products MUST support cipher suites included in this subset. Vendors MUST add support for newer, safer cipher suites, as and when such suites are published by IANA/IETF.
- Support for SSL 3.0 and for cipher suites that are not currently considered secure
 SHOULD be disabled by default.
- Perfect Forward Secrecy, which is REQUIRED in [BSITLS], is supported by the
 TLS_ECDHE_* and TLS_DHE_* cipher suites, which SHOULD be supported.
- Publicly known vulnerabilities and attacks against TLS MUST be prevented and
 publicly known recommended countermeasures MUST be applied. Organisations



MUST follow web security developments and MUST continually upgrade security measures as new general vulnerabilities become known.

- 320 If TLS is not handled by the AS4 message handler, but by another component, these 321 requirements are to be addressed by that component (see section 2.3.4.2).
- 322 Transport Layer client authentication authenticates the Sender (when used with the Push
- 323 MEP binding) or Receiver (when used with Pull). Since this profile uses WS-Security for
- 324 message authentication (see section 2.2.6.2), the use of client authentication at the
- 325 Transport Layer can be considered redundant. Whether or not client authentication is to be
- used depends on the deployment environment (see section 2.3.4.2). To support
- 327 deployments that do require client authentication, products MUST allow Transport Layer
- 328 client authentication to be configured for an AS4 HTTPS endpoint.
- 329 2.2.6.2 Message Layer Security

european network

for gas

of transmission system operators

To provide message layer protection for AS4 messages, this profile REQUIRES the use of the following Web Services Security version 1.1.1 OASIS Standards, profiled in ebMS3.0 [EBMS3] and AS4 [AS4]:

- Web Services Security SOAP Message Security [WSSSMS].
- Web Services Security X.509 Certificate Token Profile [WSSX509].
- Web Services Security SOAP Message with Attachments (SwA) Profile [WSSSWA].

The X.509 Certificate Token Profile supports signing and encryption of AS4 messages. This profile REQUIRES the use of X.509 tokens for message signing and encryption, for all AS4 exchanges. This is consistent with current practice in the gas sector, as specified in the EASEE-gas AS2 profile [EGMTP]. The AS4 option of using Username Tokens, which is supported in the AS4 ebHandler Conformance Profile, MUST NOT be used.

AS4 message signing is based on the W3C XML Signature recommendation. AS4 can be configured to use specific digest and signature algorithms based on identifiers defined in this recommendation. At the time of publication of the AS4 standard [AS4], the current version of W3C XML Signature was the June 2008, XML Signature, Second Edition specification [XMLDSIG]. The current version is the April 2013, Version 1.1 specification [XMLDSIG1], which defines important new algorithm identifiers, including identifiers for SHA2, and

- 347 deprecates SHA1, in line with guidance from ENISA [ENISA13,ENISA14].
- 348 This ENTSOG AS4 profile uses the following AS4 parameters and values:
- The PMode[1].Security.X509.Sign parameter MUST be set in accordance with section
 5.1.4 and 5.1.5 of [AS4].
- The PMode[1].Security.X509.Signature.HashFunction parameter MUST be set to
 http://www.w3.org/2001/04/xmlenc#sha256.
- The PMode[1].Security.X509.Signature.Algorithm parameter MUST be set to
 http://www.w3.org/2001/04/xmldsig-more#rsa-sha256.



This anticipates an update to the AS4 specification to reference this newer specification that has been identified as part of the OASIS AS4 maintenance work. For encryption, WS-Security leverages the W3C XML Encryption recommendation. The following AS4 configuration options configure this feature:

- The PMode[1].Security. X509.Encryption.Encrypt parameter MUST be set in accordance with section 5.1.6 and 5.1.7 of [AS4].
- The parameter PMode[1].Security.X509.Encryption.Algorithm MUST be set to
 http://www.w3.org/2009/xmlenc11#aes128-gcm. This is the algorithm used as value
 for the Algorithm attribute of *xenc:EncryptionMethod* on *xenc:EncryptedData*.

AS4 also references an older version of XML Encryption than the current one ([XMLENC]
instead of [XMLENC1]). However, the AES 128 algorithm [AES] was already referenced in that
earlier version. AES is fully consistent with current recommendations for "near term" future
system use [ENISA13,ENISA14]. However, the newer W3C specification recommends AES
GCM strongly over any CBC block encryption algorithms.

369 In WS-Security, there are three mechanisms to reference a security token (see section 3.2 in 370 [WSSX509]). The ebMS3 and AS4 specifications do not constrain this, neither do they 371 provide a P-Mode parameter to select a specific option. For interoperability, products 372 SHOULD therefore implement all three options. It is RECOMMENDED that products allow 373 configuration of security token reference type, so that a compatible type can be selected for 374 a communication partner (see section 2.3.4.3). Note that as BinarySecurityToken is the most 375 widely implemented option for security token references in AS4 products, products SHOULD 376 implement this option.

Key Transport algorithms are public key encryption algorithms especially specified for
encrypting and decrypting keys, such as symmetric keys used for encryption of message
content. No parameter is defined to support configuration of key transport in [EBMS3].
Implementations are RECOMMENDED to support the following algorithms:

- For encryption method algorithm, *http://www.w3.org/2009/xmlenc11#rsa-oaep*.
 This is the algorithm used as value for the *Algorithm* attribute of
 xenc:EncryptionMethod on *xenc:EncryptedKey*.
- As mask generation function, *http://www.w3.org/2009/xmlenc11#mgf1sha256*. This
 is the algorithm used as value for the *Algorithm* attribute of *xenc:MGF* in
 xenc:EncryptionMethod.
- As digest generation function, *http://www.w3.org/2001/04/xmlenc#sha256*. This is
 the algorithm used as value for the *Algorithm* attribute on *ds:DigestMethod* in
 xenc:EncryptionMethod.

390 **2.2.7 Networking**

AS4 communication products compliant with this profile MUST support both IPv4 and IPv6

and MUST be able to connect using either IP4 or IPv6. To support transition from IPv4 to
 IPv6, products SHOULD support the "happy eyeballs" requirements defined in [RFC6555].



394 **2.2.8 Configuration Management**

- ENTSOG has identified a requirement for automated or semi-automated exchange and
 management of AS4 configuration data in order to allow parties to negotiate and automate
 updates to AS4 configurations using the exchange of AS4 messages. The main initial
- 397 updates to AS4 configurations using the exchange of AS4 messa398 requirement is the automated exchange of X.509 certificates.
- 399 AS4 products compliant with this specification MUST provide an Application Programming
- 400 Interface (API) to manage (i.e. create, read, update and delete) AS4 configuration data,
- 401 including Processing Mode definitions and X.509 certificates used for AS4 message
- 402 exchanges. This API MUST provide all functionality required to create and process ebCore
- 403 Agreement Update messages (see section 2.4).

404 2.3 Usage Profile

- 405 This section contains implementation guidelines that specify how products that comply with
- the requirements of the ENTSOG AS4 ebHandler (section 2.2) SHOULD be configured and
- deployed. This is similar to the concept of Usage Agreements in section 5 of [AS4] as it does
- 408 not constrain how AS4 products are implemented, but rather how they are configured and
- used. The audience for this section are operators/administrators of AS4 products and B2B
- 410 integration project teams. The structure of this chapter also partly mirrors the structure of
- 411 [EBMS3], and furthermore covers some aspects outside core pure B2B messaging
- 412 functionality.

413 2.3.1 Message Packaging

414 This usage profile constrains values for several elements in the AS4 message header.

415 2.3.1.1 Party Identification

- 416 When exchanging messages in compliance with this profile, parties registered in the ENTSOG
- 417 Energy Identification Coding Scheme (EIC) for natural gas transmission MUST be identified
- 418 using the appropriate EIC Code [EIC]. Entities that do not have an EIC code and need to use
- this profile MUST contact ENTSOG or their Local Issuing Office (LIO) and request an EIC code.
- 420 This value MUST be used as the content for the **PMode.Initiator.Party** and
- 421 **PMode.Responder.Party** processing mode parameters, which AS4 message handlers use to
- 422 populate the UserMessage/PartyInfo/{From|to}/PartyId elements.
- 423 The *type* attribute on the **Partyld** element MUST be present and set to the fixed value
- 424 *http://www.entsoe.eu/eic-codes/eic-party-codes-x* which indicates that the value of the
- 425 element is to be interpreted as an EIC code. This value is a URI used as an identifier only. It is
- 426 not a URL that resolves to content on the ENTSOE web site.Note that AS4 party identifiers
- 427 identify the communication partner. The communication partner may be:
- 428 1. The entity involved in the business transaction
- 429 2. A third party providing B2B communication services for other entities
- 430 In the second case, there are two options for setting the P-Mode parameters:



- The communication partner may *impersonate* the business entity. In this case the
 AS4 **Party** identifier is the identifier of the business entity.
- 433 2. The business entity may explicitly *delegate* message processing to the
- 434 communication partner. In this case the AS4 **Party** identifier is the identifier of the 435 communication partner. Note that, when used to exchange EDIG@S documents, in
- 436 this case the AS4 party identifier will differ from the value of the EDIG@S
- 437 {*issuer/recipient*} *MarketParticipant.identification* elements, as the latter refer to the 438 business partner.
- 439 Parties MAY use third party communication providers for AS4 communication. Such
- 440 providers MAY use either the impersonation or delegation model, subject to approval by the
- 441 business transaction partner.
- 442 The AS4 processing layer will validate the identifiers of Sender and Receiver specified in the
- 443 ebMS3 headers against P-Mode configurations. This involves the validation of message
- signatures against configured X.509 certificates. In case of delegation, the X.509 certificates
- used at the AS4 level relate to the communication partners rather than to business partners
- on whose behalf the messages are exchanged. The exchanged payloads (EDIG@S or other)
- 447 typically also reference sending and receiving business entities. The responsibility of
- 448 determining the validity of implied delegation relations between business document layer
- 449 entities and entities at the AS4 layer is not in scope for the AS4 message handler, but
- 450 SHOULD be addressed in business applications or integration middleware.

451 2.3.1.2 Business Process Alignment

452 Several mandatory headers in AS4 serve to carry metadata to align a message exchange to a 453 business process or to a technical service.

454 2.3.1.2.1 Service

- The Service and Action header elements in the UserMessage/ CollaborationInfo group
- 456 relate a message to the business process the message relates to and the roles that sender
- and receiver perform, or to a technical service. This Usage Profile is intended to be used with
 business processes that are currently being modelled by ENTSOG and EASEE-gas as well as
- future, possibly not yet identified, business processes. For current and future gas business
- 460 processes, ENTSOG maintains and publishes, on its public Web site, a link to a table of
- 461 Service and Action values to be used in AS4 messages compliant to this Usage Profile (see
- 462 section 2.3.1.2.4).
- 463 The value of the **Service** element content MUST set as follows:
- For gas business processes covered by EDIG@S, the value content of **Service** is
- 465 specified in the ENTSOG AS4 Mapping Table (section 2.3.1.2.4) which MUST be used
- 466 for AS4 messages carrying specified messages. These values are taken from an
- 467 EDIG@S process area code list. As not all EDIG@S message exchanges concern TSOs,
- 468 it may be that not all **Service** values that are needed to fully cover the EDIG@S

european network of transmission system operators for gas

processes are in the table. The example message in section 3.1 uses the value A06, which is an EDIG@S code representing Nomination and Matching Processes.
For the pre-defined test service (see section 2.3.7), the absolute Service URI value http://docs.oasis-open.org/ebxml-msg/ebms/v3.0/ns/core/200704/service defined in [EBMS3] MUST be used. This value is a URI used as an identifier only. It does not

- 474 resolve to content on the OASIS web site.
- For ebCore Agreement Update messages used for certificate exchange (see section 2.4), the absolute Service URI value http://docs.oasis-open.org/ebcore/ns/CertificateUpdate/v1.0 defined in [AU], section 4.1, MUST be used. This value is a URI used as an identifier only. It is not a URL that resolves to content on the OASIS web site.
- For other services not related to gas business processes, or not related to gas
 business processes covered by EDIG@S, no convention is defined in or imposed by
 this Usage Profile. The ENTSOG list (or future versions of it) MAY specify other non gas business services.
- 484 The value of the *type* attribute of the **Service** element MUST comply with the following:
- For gas business processes covered by EDIG@S, the value MUST be the fixed value *http://edigas.org/service*. This value is a URI used as an identifier only. It does not resolve to a URL on the EDIGAS web sites
- For other services, the use (or non-use) of the *type* attribute on Service is not constrained by this Usage Profile.
- In situations where the data exchange has not been classified, the service value *http://docs.oasis-open.org/ebxml-msg/as4/200902/service* MAY be used. This is the default
 P-Mode value for this parameter specified in section 5.2.5 of [AS4]. With this value, the *type*attribute MUST NOT be used. The non-normative example in section 3.1 uses the value
 "A06" for the Service header element, which is an EDIG@S service code. The other nonnormative example in section 3.2 uses the AS4 default P-Mode parameter value.

496 **2.3.1.2.2** Action

- 497 The **Action** header identifies an operation or activity in a **Service**.
- 498 For gas business processes covered by EDIG@S in which EDIG@S XML documents are 499 exchanged, ENTSOG provides a value table listing actions (section 2.3.1.2.4). The 500 value for Action in that table for a particular exchange MUST be used in AS4 501 messages. The example messages in section 3.1 use the http://docs.oasis-502 open.org/ebxml-msg/as4/200902/action value, which is the default action defined in 503 section 5.2.5 of the AS4 standard [AS4]. As not all EDIG@S message exchanges 504 concern TSOs, it may be that not all **Action** values that are needed to fully cover the 505 EDIG@S business processes are in the service metadata table.



- For the pre-defined test service (see section 2.3.7) the absolute Action URI value http://docs.oasis-open.org/ebxml-msg/ebms/v3.0/ns/core/200704/test defined in [EBMS3] MUST be used. This value is a URI used as an identifier only. It is not a URL that resolves to content on the OASIS web site.
- For ebCore Agreement Update messages used for certificate exchange, the Action
 values UpdateCertificate, ConfirmCertificateUpdate and RejectCertificateUpdate
 defined in [AU], section 4.1, MUST be used.
- For other services not related to gas business processes, and for any (hypothetical future) gas business processes not covered by EDIG@S, no convention is defined in or imposed by this Usage Profile.

516 2.3.1.2.3 Role

517 The mandatory AS4 headers **UserMessage/PartyInfo/ {From | To}/Role** elements define the 518 role of the entities sending and receiving the AS4 message for the specified **Service** and 519 **Action**.

- For gas business processes covered by EDIG@S, the values MUST be set to values specified in the ENTSOG AS4 Mapping Table (section 2.3.1.2.4). For gas business processes, that table will relate to information in the EDIG@S document content. In EDIG@S, the sender and receiver role are expressed as EDIG@S header elements. For example, in an EDIG@S v5.1 Nomination document, these are called *issuer_Marketparticipant_marketRole.code* of type *IssuerRoleType* and *receipient Marketparticipant_marketRole.code* of type *PartyType*.
- For the ebMS3 test service and for ebCore Agreement Update, the default initiator
 and responder roles http://docs.oasis-open.org/ebxml msg/ebms/v3.0/ns/core/200704/initiator and http://docs.oasis-open.org/ebxml-
- *msg/ebms/v3.0/ns/core/200704/militator* and *nttp://docs.odsis-open.org/ebxmi- msg/ebms/v3.0/ns/core/200704/responder* defined in section 5.2.5 of [AS4] MUST be
 used. These URI values are used as identifiers only. They are not URLs that resolve to
 content on the OASIS web site.
- For services not related to gas business processes, or services not covered by
 EDIG@S, no convention is defined in or imposed by this Usage Profile.
- 535 In situations where the data exchange has not been classified, the role values
- 536 *http://docs.oasis-open.org/ebxml-msg/ebms/v3.0/ns/core/200704/initiator* MAY be used for
- 537 the initiator role and *http://docs.oasis-open.org/ebxml-*
- 538 msg/ebms/v3.0/ns/core/200704/responder for the responder role. These are the default P-
- 539 Mode values for this parameter specified in section 5.2.5 of [AS4].
- 540 The non-normative example in section 3.1 uses the value "ZSH" for the initiating role header
- 541 element (EDIG@S code for Shipper) and "ZSO" (EDIG@S code for Transmission System
- 542 Operator) for the responding role header element. The other non-normative example in
- 543 section 3.2 uses the AS4 default P-Mode parameter values.



544 **2.3.1.2.4** ENTSOG AS4 Mapping Table

ENTSOG maintains and publishes, in a machine-processable format, in collaboration withEASEE-gas, the ENTSOG AS4 Mapping Table containing columns for the following values:

- EDIG@S process category (e.g. A06 Nomination and Matching).
- EDIG@S XML document schema (e.g. NOMINT).
- Document type element code for the type child element of the EDIG@S document
 root element (e.g. ANC).
- Document type value defined for the document type element code in the EDIG@S
 XML schema (e.g. *Forwarded single sided nomination*).
- Service value to use in an AS4 message carrying the EDIG@S document (configured as the PMode[1].BusinessInfo.Service P-Mode parameter). For gas industry exchanges, the values identify the gas business services that TSOs provide to each other and to other communication partners.
- Action value to use in an AS4 message carrying the EDIG@S document (configured as the PMode[1].BusinessInfo.Action P-Mode parameter). For exchanges that are modelled in a service-oriented approach, the values identify the operations or activities in a service. For exchanges that are not modelled in a service-oriented approach, the default action http://docs.oasis-open.org/ebxml-msg/as4/200902/action specified in the AS4 standard [AS4] will be used.
- From/Role to use in an AS4 message carrying the EDIG@S document (configured as the AS4 PMode.Initiator.Role P-Mode parameter). This value matches the EDIG@S *recipient_Marketparticipant_marketRole.code* (e.g. *ZSH*). Corresponding sender role code value (e.g. *Shipper*)
- To/Role to use in an AS4 message carrying the EDIG@S document (configured as the AS4 PMode.Responder.Role P-Mode parameter). This value matches the EDIG@S
 issuer_Marketparticipant_marketRole.code (e.g. ZSO). Corresponding receiver role code value (e.g. *Transit System Operator*)
- 571 Implementations of this profile MUST use the Service, Action, From/Role and To/Role
 572 values to use specified in this table for the data exchanges covered by the table.
- 573 For business services, AS4 **Role** values MUST indicate business roles. If a Service Provider 574 sends or receives messages on behalf of some other organisation (whether in a delegation or 575 impersonation mode), the AS4 role values used relates to the business role of that other 576 organization. There is no congrate role value for Service Providers
- 576 organisation. There is no separate role value for Service Providers.

577 2.3.1.3 Message Correlation

- 578 AS4 provides multiple mechanisms to correlate messages within a particular flow.
- UserMessage/MessageInfo/RefToMessageId provides a way to express that a
 message is a response to a single specific previous message. The RefToMessageId

element is used in response messages in Two Way message exchanges. Whether two
exchanges in a business process are modelled as a Two Way exchange or as two One
Way exchanges is a decision made in the Business Requirements Specification for the
business process. In this version of this Usage Profile, all exchanges are considered
One Way.

- UserMessage/CollaborationInfo/ConversationId provides a more general way to
 associate a message with an ongoing conversation, without requiring a message to
 be a response to a single specific previous message, but allowing update messages to
 existing conversations from both Sender and Receiver of the original message.
- 590 In this version of this Usage Profile, the following rules shall apply:
- 5911.UserMessage/MessageInfo/RefToMessageId MUST NOT be used. The default592exchange is the One Way exchange.
- UserMessage/CollaborationInfo/ ConversationId MUST be included in any AS4
 message (as it is a mandatory element) with as content the empty string.

595 The **RefToMessageId** and **ConversationId** elements may be used in future versions of this 596 Usage Profile, for example to support request-response interactions.

597 **2.3.2** Agreements

european network

for gas

of transmission system operators

- 598 The AgreementRef element is profiled as follows:
- The element MUST be present in every AS4 message.
- Its value MUST be agreed between each pair of gas industry parties exchanging AS4
 messages conforming to this profile.
- In ebMS3, in principle, any value will do as long as, between two parties, the selected identifier is unique and therefore distinguishes messaging using one agreement from messages using another. For consistency, it is RECOMMENDED to use the following URI naming convention:
- 606 http://entsog.eu/communication/agreements/<EIC_CODE_Party_A>/<EIC_CODE_Par 607 ty_B>/<version>

608where EIC_CODE_Party_A is the EIC code of the party that alphabetically precedes609EIC_CODE_Party_B of the other party, the version number is initially 1 and610increments for any update.

- Its value MUST unambiguously identify each party's X.509 signing certificate and
 X.509 encryption certificate. In other words, if two AS4 messages from P1 to P2
 compliant with this Usage Profile have the same value for this element, they are
 signed using the same mutually known and agreed signing certificate (for P1) and
 their payloads are encrypted using the same mutually known and agreed encryption
 certificate (for P2). This is a deployment constraint on P-Mode configurations, in
 support of the introduction of the ebCore Agreement Update protocol [AU].
- The attributes *pmode* and *type* MUST NOT be set.



619 Furthermore:

- It is REQUIRED that for every tuple of <From/Partyld, From/Role, To/Partyld,
 To/Role, Service, Action, AgreementRef> values, a unique processing mode is
 configured. This is another deployment constraint on P-Mode configurations.
- For a tuple of <From/Partyld, From/Role, To/Partyld, To/Role, Service, Action>
 values, organisations MAY agree to configure multiple processing modes differing on
 other P-Mode parameters such as certificates used, or the URL of endpoints, for
 different values of AgreementRef. This includes the AS4 test service (see section
 2.3.7), meaning two parties can verify that they have consistent and properly
 configured P-Modes and firewalls for a particular agreement by sending each other
 AS4 test service messages using the corresponding AgreementRef.
- Parties MAY also use different values for AgreementRef to target AS4 gateways in
 different environments (see section 2.3.8), each having a different gateway endpoint
 URL and possibly certificates.

633 **2.3.3 MPC**

The ebMS3 optional attribute *mpc* on UserMessage is mainly used to support the Pull
feature, which is not used in the current value of this Usage Profile. Therefore, the use of *mpc* is profiled. The attribute:

- MAY be present in the AS4 UserMessage. If this is the case, it MUST be set to the
 value http://docs.oasis-open.org/ebxml msg/ebms/v3.0/ns/core/200704/defaultMPC, which identifies the default MPC, and
- 640 therefore MUST NOT be set to some other value
- MAY be omitted from the AS4 UserMessage. This is equivalent to it being present
 with the default MPC value

643 **2.3.4 Security**

644 This section describes configuration and deployment considerations in the area of security.

645 2.3.4.1 Network Layer Security

- 646 Commission Regulation 2015/703 states that the Internet shall be used to exchange AS4 647 messages [CR2015/703]. When using the public Internet, each organisation is individually
- 647 messages [CR2015/703]. When using the public Internet, each organisation is individually 648 responsible to implement security measures to protect access to its IT infrastructure.
- 649 Organisations SHOULD use firewalls to restrict incoming or outgoing message flows to
- 650 specific IP addresses, or address ranges. This prevents unauthorised hosts from connecting
- 651 to the AS4 communication server. Organisations therefore:
- MUST use static IP addresses (or IP address ranges) for inbound and outbound AS4
 HTTPS connections.



- MUST communicate all IP addresses (or IP address ranges) used for outgoing and
 incoming connections to their trading partners, also covering addresses of any
 passive nodes in active-passive clusters. Note that the address of the HTTPS endpoint
 which an AS4 server is to push messages to or pull messages from MAY differ from
 the address (or addresses) used for outbound connections.
- MUST notify their trading partners about any IP address changes sufficiently in advance to allow firewall and other configuration changes to be applied.

661 2.3.4.2 Transport Layer Security

662 The Transport Layer Security settings defined in section 2.2.6.1 MAY be implemented in the

- 663 AS4 communication server but TLS MAY also be offloaded to a separate infrastructure
- 664 component (such as a firewall, proxy server or router). In that case, the recommendations
- on TLS version and cipher suites of 2.2.6.1 MUST be addressed by that component.
- 666 The X.509 certificate used by such a separate component MAY follow the requirements of 667 section 2.3.4.4, but this is NOT REQUIRED.
- 668 The TLS cipher suites recommended in section 2.2.6.1 are supported in recent versions of
- 669 TLS toolkits and which therefore are available for use. Support for these suites is
- 670 RECOMMENDED. Whether or not less secure cipher suites (which are only recommended for 671 legacy applications) are allowed is a local policy decision.
- 672 This profile does NOT REQUIRE the use of client authentication. Client authentication MAY
- 673 be a requirement in the networking policy of individual organisations that the AS4
- 674 deployment needs to meet, but is NOT RECOMMENDED.

675 2.3.4.3 Message Layer Security

- 676 The following parameters control configuration of security at the message layer:
- The PMode[1].Security.X509.Signature.Certificate parameter MUST be set to a value
 matching the requirements specified in section 2.3.4.4.
- The PMode[1].Security.X509.Encryption.Certificate parameter MUST be set to a value matching the requirements specified in section 2.3.4.4.
- If a product allows selection of the type of security token reference, it MUST be set to
 a type supported by the counterparty.
- 683 2.3.4.4 Certificates and Public Key Infrastructure
- In this Usage Profile, X.509 certificates are used to secure both Transport Layer and Message
 Layer communication. Requirements on certificates can be sub-divided into three groups:
- 686 General requirements;
- Requirements for Transport Layer Security;
- Requirements for Message Layer Security.



689	The following general requirements apply to all certificates:
690	• A three year validity period for end entity certificates is RECOMMENDED.
691 692 693	 Guidance on size for RSA public keys for future system use indicates a key size of 2048 bits [BSIALG] or even 3072 bits [ENISA13,ENISA14] is appropriate. Keys with size less than 2048 bits MUST NOT be used.
694 695	• The signature algorithm used to sign public keys MUST be based on at least the SHA- 256 hashing algorithm.
696 697	 A certificate for use in a production environment MUST be issued by a Certification Authority (CA).
698 699	• The choice of Certification Authority issuing the certificate is left to implementations but is subject to review by ENTSOG.
700 701	 The issuing CA SHOULD, at a minimum, meet the Normalised Certificate Policy (NCP) requirements specified in [EN 319 411-1].
702	The following additional requirements apply for certificates for Transport Layer Security:
703 704 705	• A TLS server certificate SHOULD comply with the certificate profile defined in [EN 319 412-4]. At a minimum, the CA Browser forum baseline requirements SHOULD be met [CABFBRCP]. Extended Validation Certificates MAY be used [CABFEVV].
706 707 708 709	• If a single TLS server certificate is needed to secure host names on different base domains, or to host multiple virtual HTTPS servers using a single IP address, it is RECOMMENDED to use a Multi-Domain (Subject Alternative Name) certificate. Alternatively, wild card certificates MAY be used.
710	 No additional requirements are placed on TLS client certificates.
711	The following additional requirements apply for certificates for Message Layer Security:
712	 Organisations MAY use a certificate issued by EASEE-gas.
713 714	 The type of certificate MUST be certificates for organisations, for which proof of identity is required.
715 716	• The issued certificate SHOULD comply with the certificate profile defined in [EN 319 412-3].
717 718 719 720	A sample certificate profile is provided in section 2.3.4.5. For certificates used for Message Layer Security it follows the EASEE-gas convention of including the party EIC code (see section 2.3.1.1) as recommended value for the Common Name. Alternatively, the EIC code MAY be used as the Subject SerialNumber of as the Subject OrganisationIdentifier.
721 722 723 724	B2B document exchange typically occurs in a community of known entities, where communication between parties and counterparties is secured using pre-agreed certificates. Such an environment is different from open environments, where certificates establish identities for (possibly previously unknown) entities and Certification Authorities play an

essential role to establish trust. Entities MUST proactively notify all communication partners



- of any updates to certificates used, and in turn MUST process any certificate updates from
 their communication partners. This concerns both regular renewals of certificates at their
 expiration dates and replacements for revoked certificates. See section 2.4 for a description
- 729 of the use of ebCore Agreement Update to exchange certificates.
- 730 Organisations MAY also use Certificate Revocation Lists (CRL) or the Online Certificate Status
- 731 Protocol (OCSP). Individual companies should assess the potential impact on the availability
- of the AS4 service when using such mechanisms, as their use may cause a certificate to be
- revoked automatically and messages to be rejected.

734 2.3.4.5 Certificate Profile

735 This section defines a profile for X.509 certificates to secure AS4 communication. This profile

736 is consistent with the EASEE-gas certificate profile. For specific requirements, see [ENISA13,

737 ENISA14, EN 319 411-1, EN 319 412-3, EN 319 412-4] and [TS119312].

738 2.3.4.5.1 Key Size

Entity	Algorithm	Keylength
Root-CA	RSA	Dependent on maximum lifetime of
Sub-CA	RSA	certificate: For 3 years: minimum of 2048 bits For 6 years: minimum of 3072 bits For 10 years: minimum of 4096 bits
End-Entities	RSA	Minimum of 2048 bits, assuming a maximum lifetime of 3 years for end entity certificates.

739 2.3.4.5.2 Key Algorithm

Entity	Signing Algorithm	O.I.D.
Root-CA	sha256WithRSAEncryption	1.2.840.113549.1.1.11
Sub-CA	sha256WithRSAEncryption	1.2.840.113549.1.1.11
End-Entities	sha256WithRSAEncryption	1.2.840.113549.1.1.11

740 2.3.4.5.3 Naming

- The following example uses the ENTSOG name as CA. This is only provided as an illustration.
- 742 ENTSOG does not currently intend to become a Certification Authority.

Entiteit	Example Value	Comments
Root-CA	C=BE	ISO country code (ISO 3166)
	0=ENTSOG	Name of the Organisation
	CN=ENTSOG CA	Name of the CA
Sub-CA C=		ISO country code (ISO 3166)
	O=	Name of the Organisation
	OU=	Name of the organisational unit



CN=

Name of the sub-CA

743 **2.3.4.5.4** Certificate Body

Се	rtificate Component	Example Value	Presence	Comments	
Certificate			М		
	TBSCertificate		М		
	Version	v3	М	X.509 version 3 is required.	
	serialNumber	Unique number	М	A unique CA generated number	
	Signature		М	The calculated signature (for instance the sha2 value encrypted with RSA key with length 4096)	
	validity.notBefore	Date	М	The start date of the certificate	
	validity.notAfter	Date	М	The end date of the certificate, at most 3 years after the start date (for end-entities).	
	issuer.countryName	BE	м	The country code of the country where the CA resides (ISO 3166)	
	issuer.organisationName	ENTSOG	М	Example, if ENTSOG is the CA	
1	issuer.commonName	ENTSOG CA	М	Example, if ENTSOG is the CA	
	subject.countryName	BE	М	ISO country code (ISO 3166)	
1	subject.organisationName	Fluxys	М	Name of member organisation	
1	subject.organisationUnit			Not applicable	
	subject.serialNumber	Unique number		A unique CA generated number. May be used to encode the EIC code, as alternative to using the Common Name.	
	subject.commonName	EIC code*	M	Preferably the EIC code, following EASEE-gas convention, but some CAs do not support using the EIC in certificate fields.	
	subject. organizationIdentifier	EIC code*		Recommended in [EN 319 412- 3]. May be used to encode the EIC code, as alternative to using the Common Name.	
	subjectPublicKeyInfo.Algor ithm	RsaEncryption	М	The encryption algorithm, at least RSA.	
	subjectPublicKeyInfo.Subjec tPublicKey			The public key of the subject.	
	Extensions		М		
	signatureAlgorithm	sha2WithRSAEncryption	М	At least SHA-2 is required. SHA-1 is not allowed.	
	signatureValue	Signature of ENTSOG CA	М	The digital signature value.	



745 2.3.4.5.5 Extensions for Signing, Encryption and TLS End Entities

E	Extension Name	Ref RFC 5280	Sign end entity	Encrypt end entity	TLS Client / Server end entity	Comments
A	uthorityKeyIdentifier	4.2.1.1	М	М	М	
	keyldentifier		Х	x	Х	
	authorityCertIssuer		М	М	М	
	authorityCertSerialNumber		М	М	М	
S	ubjectKeyIdentifier	4.2.1.2	М	М	M	
	subjectKeyIdentifier		М	М	М	
к	eyUsage	4.2.1.3	MC	MC	MC	
	digitalSignature		М	×	М	
	nonRepudiation		M*	x	X	* Recommended; Some CAs do not support this for organisations and limit this extension to qualified certificates for natural persons.
- 33	keyEncipherment		х	М	М	In WS-Security the certificate is used to
	dataEncipherment		x	x	x	encrypt a symmtric encryption key; it is not used directly to encrypt message data.
	keyAgreement		x	x	x	
	keyCertSign		Х	x	Х	Only for CA root and sub-CA certificates.
	cRLSign		Х	x	Х	Only for CA CRL publishing.
	encipherOnly		Х	х	Х	
	decipherOnly		Х	x	Х	
C	CertificatePolicies	4.2.1.4	Х	x	Х	
Ρ	olicyMappings	4.2.1.5	Х	x	Х	
S	ubjectAltName	4.2.1.6	Х	x	Х	
	otherName					TRUE if applicable.
	otherName.type-id					OID = 1.3.6.1.4.1.311.20.2.3 Preferably the subjectserialnumber



Extension Name	Ref RFC 5280	Sign end entity	Encrypt end entity	TLS Client / Server end entity	Comments
					followed by ENTSOG serialnumber
IssuerAltName	4.2.1.7	Х	х	х	
SubjectDirectoryAttributes	4.2.1.8	Х	х	Х	
BasicConstraints	4.2.1.9	М	М	М	
СА		False	False	False	Only TRUE in case of a CA root or sub-CA certificate.
PathLenConstraint		Х	x	Х	
NameConstraints	4.2.1.10	Х	x	Х	
AuthorityInfoAccess		М	М	М	The URL of the OCSP responder.
PolicyConstraints	4.2.1.11	Х	х	Х	
ExtKeyUsage	4.2.1.12	Х	х	М	See next table.
CRLDistributionPoints	4.2.1.13	Х	х	Х	The URL of the CRL.
InhibitAnyPolicy	4.2.1.14	Х	х	Х	
FreshestCRL	4.2.1.15	Х	х	Х	
privateInternetExtensions	4.2.2	Х	х	Х	

746 2.3.4.5.6 Extended Key Usage

Extended Key Usage OID	Ref RFC 5280	TLS Client / Server end entity
id-kp-clientAuth	4.2.1.12	М
id-kp-serverAuth	4.2.1.12	М

747 2.3.4.5.7 Certificate Lifetime

Entity Maximum Period		Start Refresh
Root-CA	15 years	2 years before
Sub-CA	10 years	1 year before
End Entities	3 years	6 months before

748 **2.3.5** Networking

- 749 Data exchange MUST use IPv4 or IPv6. It is RECOMMENDED that AS4 gateway deployments
- support both IPv4 and IPv6 for the exchange of AS4 messages. This allows these gateways to
- support both communication partners that are still restricted to using IPv4 and other
- communication partners that have already deployed IPv6.



Due to IPv4 address exhaustion and the increased roll-out of IPv6, some future deployments
of gateways using ENTSOG AS4 MAY be IPv6 only. A future version of this profile will
therefore REQUIRE support for IPv6.

756 **2.3.6 Message Payload and Flow Profile**

757 A single AS4 UserMessage MUST reference, via the PayloadInfo header, a single structured 758 business document and MAY reference one or more other (structured or unstructured) 759 payload parts. The business document is considered the "leading" payload part for business 760 processing. Any payload parts other than the business document are not to be processed in 761 isolation but only as adjuncts to the business document. Business document, attachments 762 and metadata MUST be submitted and delivered as a logical unit. The format of the business 763 document SHOULD be XML, but other datatypes MAY be supported in specific business 764 processes or contexts.

For each business process, the Business Requirement Specification specifies the XML schemadefinition (XSD) that the business document is expected to conform to.

- 767 For gas business processes covered by EDIG@S, in which the value content of Service 768 is specified in the ENTSOG AS4 Mapping Table, the Action is set to the default action 769 and the exchanged business document is an EDIG@S XML document (section 770 2.3.1.2.4), for the business document part a **Property** SHOULD be included in the 771 **PartProperties** with a name *EDIGASDocumentType* set to the same value as the top-772 level **type** element in the EDIG@S XML document, which is of type *DocumentType*. 773 The mapping from a combination of From/Partyld element, To/Partyld and 774 EDIGASDocumentType property values to XSDs MUST be agreed and unique, allowing 775 Receivers to validate XML documents using a specific (version of an) XML schema for 776 a particular sender, receiver and document type.
- The part property *EDIGASDocumentType* MUST NOT be used with payloads that are
 not EDIG@S XML business documents.
- When using the ebMS3 test service (see section 2.3.7), no XML schema constraints apply to any of the included payloads.
- For certificate exchange (see section 2.4), the XML schemas specified in the ebCore
 Agreement Update [AU] specification for certificate update request, update
 acceptance and update exception MUST be used with, respectively, the
 UpdateCertificate, ConfirmCertificateUpdate and *RejectCertificateUpdate* values for
 Action.
- For other services, in case the Action is not set to the AS4 default action, the
 mapping from Service and Action value pairs to XSDs MUST be unique, allowing
 Receivers to validate XML documents using a specific XML schema.

Some gas data exchanges are traditional batch-scheduled exchanges that can involve very
 large payloads. The trend in the industry towards service-oriented and event-driven
 exchanges is leading to more, and more frequent, exchanges, with smaller payloads per



792 exchange. It is expected that the vast majority of payloads will be less than 1 MB in size 793 (prior to compression), with rare exceptions up to 10 MB. The number of messages 794 exchanged over a period, their distribution over time and the peak load/average load ratio, 795 are dependent on business process and other factors. Parties MUST take peak message 796 volumes and maximum message size into account when initially deploying AS4. Parties 797 SHOULD also monitor trends in message traffic for existing processes and anticipate any new 798 business processes being deployed (and the expected increases in message and data 799 volumes), and adjust their deployments accordingly in a timely manner.

800 In practice, there are limitations on the maximum size of payloads that business partners can 801 accept. These limitations may be caused by capabilities of the AS4 message product, or by 802 constraints of the business application, internal middleware, storage or other software or 803 hardware. When designing business processes and document schemas, and when 804 generating content based on those schemas, these requirements SHOULD be taken into 805 account. In particular, business processes in which large amounts of data are exchanged and 806 the business applications supporting these processes SHOULD be designed such that data 807 can be exchanged as a series of related messages, the payload size of each of which does not exceed 10 MB, rather than as a single message carrying a single large payload that could 808 809 potentially be much larger.

810 2.3.7 Test Service

Section 5.2.2 of [EBMS3] defines a server test feature that allows an organisation to "Ping" a
 communication partner. The feature is based on messages with the values of:

- 813 UserMessage/CollaborationInfo/Service set to http://docs.oasis-open.org/ebxml 814 msg/ebms/v3.0/ns/core/200704/service
- UserMessage/CollaborationInfo/Action set to http://docs.oasis-open.org/ebxml msg/ebms/v3.0/ns/core/200704/test.

This feature MUST be supported so that parties can perform a basic test of the
communication configuration (including security at network, transport and message layer,
and reliability) in any environment, including the production environment, with any of their
communication partners. This functionality MAY be supported as a built-in feature of the
AS4 product. If not, a P-Mode MUST be configured with these values. The AS4 product MUST
be configured so that messages with these values are not delivered to any business
application.

824 **2.3.8 Environments**

B2B data exchange solutions are part of the overall IT service lifecycle, in which different environments are operated (typically in parallel) for development, test, pre-production (in some companies referred to as "acceptance environments" or "QA environments") and production. Development and test are typically internal environments in which trading partners are simulated using stubs. When exchanging messages between organisations (in either pre-production or production environments), they must target the appropriate

831 environment. In order to prevent a configuration error from causing non-production



messages to be delivered to production environments or vice versa, organisations SHOULDconfigure processing modes at message handlers so that messages from one type of

834 environment cannot be accepted inadvertently in a different type of environment.

835 2.4 ebCore Agreement Update

Based on ENTSOG and other community requirements, an XML schema and exchange
protocol for Agreement Updates [AU] was developed in the OASIS ebCore Technical
Committee. This specification is currently an OASIS Committee Specification (CS). A
Committee Specification is an OASIS Standards Final Deliverable that is stable and suited for
implementation. The Agreement Update specification is similar to, but not to be confused
with, earlier work in the IETF defining a Certificate Exchange Message for EDIINT [CEM].

842 2.4.1 Mandatory Support

As from 01.07.2017, implementers of the ENTSOG AS4 Usage Profile MUST be able to
support ebCore Agreement Update for Certificate Exchange with their communication
partners. Prior to that date, partners MAY use the mechanism, subject to bilateral
agreement.

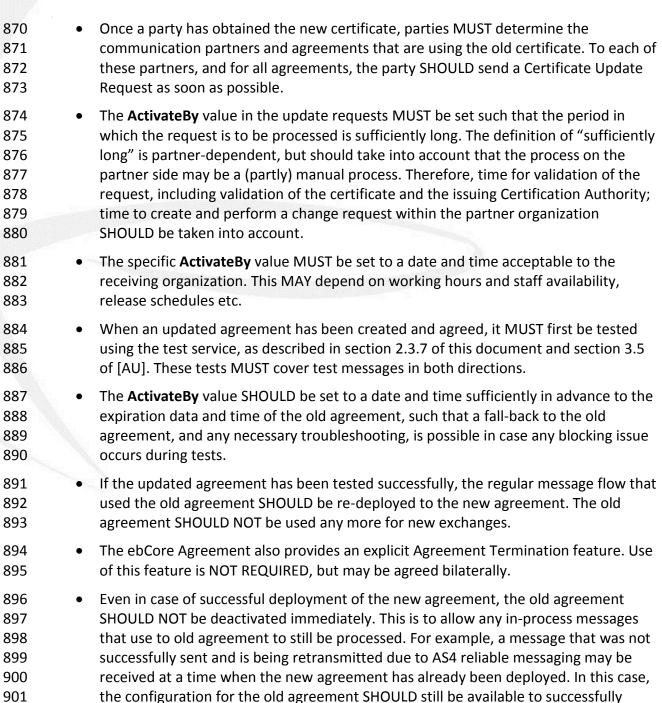
- 847 Support for ebCore Agreement Update requirement entails the following:
- AS4 products MUST be able to exchange ebCore Agreement Update AS4 messages.
 As AS4 is payload-agnostic, this imposes no special requirements on products. The
 only requirement on implementers deploying AS4 products is that these messages
 MUST use the Service and Action values specified in sections 2.3.1.2.1 and 2.3.1.2.2,
 respectively.
- Mechanisms to create an ebCore AU document; use it to submit an update to an AS4 configuration; convert the success/failure of such an update to a positive/negative ebCore response document; provide an interface to the AS4 MSH for submission and delivery of ebCore documents exchanged with communication partners.

The AS4 configuration management API (see section 2.2.8) MUST provide all functionality to implement ebCore Agreement Update. However, direct integration of any functionality to process ebCore Agreement Update within the AS4 gateway is NOT REQUIRED. The

- 860 functionality MAY be implemented in some add-on component or in an application that both
- uses the AS4 gateway for partner communication and is able to manipulate its configuration.
- 862 It is NOT REQUIRED to implement a fully automated process to process certificate updates.
- 863 Organizations MAY implement a process that involves approval or other manual steps to864 process certificate updates.

865 **2.4.2 Implementation Guidelines**

- 866 When using Agreement Update for Certificate Update, the following guidelines apply:
- A party MUST obtain the new certificate that it intends to replace an existing
 certificate with significantly in advance of the expiration date of the certificate to be
 replaced.



902 receive, acknowledge and deliver the message.

903 **3 <u>Examples</u>**

904 3.1 Message with EDIG@S Payload

european network

for gas

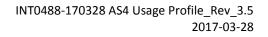
of transmission system operators

The following non-normative example is included to illustrate the structure of an AS4
 message conforming to this profile, for a hypothetical http://docs.oasis-open.org/ebxml msg/as4/200902/action action invoked by a hypothetical shipper 21X-EU-A-X0A0Y-Z on a



hypothetical service *A06* exposed by a hypothetical transmission system operator 21X-EU-B POQOR-S. The detailed contents of the *wsse:Security* header is omitted.

0123456789012345 POST /as4handler HTTP/1.1 Host: receiver.example.com:8893 User-Agent: Turia Content-Type: multipart/related; start="<f8df1904-a6b9-422b-8239-6a971838503f@sender.example.com>"; boundary= "c5bae1842d1e"; type="application/soap+xml" Content-Length: 472639 --c5bae1842d1e Content-Id: <f8df1904-a6b9-422b-8239-6a971838503f@sender.example.com> Content-Type: application/soap+xml; charset="UTF-8" <S12:Envelope xmlns:S12="http://www.w3.org/2003/05/soap-envelope" xmlns:wsse="http://docs.oasis-open.org/wss/2004/01/oasis-200401-wss-wssecurity-secext-1.0.xsd" xmlns:wsu="http://docs.oasis-open.org/wss/2004/01/oasis-200401-wss-wssecurity-utility-1.0.xsd" xmlns:eb3="http://docs.oasis-open.org/ebxml-msg/ebms/v3.0/ns/core/200704/"> <S12:Header> <eb3:Messaging wsu:Id="_18f85fc2-a956-431e-a80e-09a10364871b"> <eb3:UserMessage> <eb3:MessageInfo> <eb3:Timestamp>2016-04-03T14:49:28.886Z</eb3:Timestamp> <eb3:MessageId>2016-921@5209999001264@example.com</eb3:MessageId> </eb3:MessageInfo> <eb3:PartvInfo> <eb3:From> <eb3:PartyId type="http://www.entsoe.eu/eic-codes/eic-party-codes-x">21X-EU-A-X0A0Y-Z</eb3:PartyId> <eb3:Role>ZSH</eb3:Role> </eb3:From> <eb3:To> <eb3:PartyId type="http://www.entsoe.eu/eic-codes/eic-party-codes-x">21X-EU-B-P0Q0R-S</eb3:PartyId> <eb3:Role>ZSO</eb3:Role> </eb3:To> </eb3:PartyInfo> <eb3:CollaborationInfo> <eb3:AgreementRef >http://entsog.eu/communication/agreements/21X-EU-A-X0A0Y-Z/21X-EU-B-P0Q0R-S/3</eb3:AgreementRef> <eb3:Service type="http://edigas.org/service">A06</eb3:Service> <eb3:Action> http://docs.oasis-open.org/ebxml-msg/as4/200902/action</eb3:Action> <eb3:ConversationId></eb3:ConversationId> </eb3:CollaborationInfo> <eb3:PayloadInfo> <eb3:PartInfo href="cid:0b960692-a3c6-4e85-80da-36009d3ae043@sender.example.com"> <eb3:PartProperties> <eb3:Property name="MimeType">application/xml</eb3:Property> <eb3:Property name="CharacterSet">utf-8</eb3:Property> <eb3:Property name="CompressionType">application/gzip</eb3:Property>
<eb3:Property name="EDIGASDocumentType">01G</eb3:Property> </eb3:PartProperties> </eb3:PartInfo> </eb3:PayloadInfo> </eb3:UserMessage> </eb3:Messaging> <wsse:Security xmlns:wsse="http://docs.oasis-open.org/wss/2004/01/oasis-200401-wss-wssecurity-</pre> secext-1.0.xsd" xmlns:wsu="http://docs.oasis-open.org/wss/2004/01/oasis-200401-wss-wssecurity-utility-1.0.xsd"> <!-- details omitted --> </wsse:Security> </S12:Header> <S12:Body wsu:Id="_b656ef2c-516"/> </S12:Envelope> --c5bae1842d1e Content-Id: <0b960692-a3c6-4e85-80da-36009d3ae043@sender.example.com> Content-Type: application/octet-stream Content-Transfer-Encoding: binary BINARY CIPHER DATA



979 --c5bae1842d1e-

980 3.2 Alternative Using Defaults

european network

for gas

of transmission system operators

The following example fragment is a variant of the sample message shown in section Error!
 Reference source not found., for a data exchange that has not been classified using EDIG@S
 code values for Service and Role. Instead of an EDIG@S service code, it uses the default
 service value, as described in section 2.3.1.2.1. Instead of EDIG@S role codes, it uses the
 default initiator and responder roles, as described in section 2.3.1.2.3.



1007 4 Processing Modes

1008

P-Mode Parameter	Profile Value
PMode.ID	Not used
PMode.Agreement	http://entsog.eu/communication/agreements/ <eic_code_party_a>/<eic_code_party _B>/<version> @pmode and @type attributes not used.</version></eic_code_party </eic_code_party_a>
PMode.MEP	http://docs.oasis-open.org/ebxml-msg/ebms/v3.0/ns/core/200704/oneWay http://docs.oasis-open.org/ebxml-msg/ebms/v3.0/ns/core/200704/twoWay
PMode.MEPBinding	http://docs.oasis-open.org/ebxml-msg/ebms/v3.0/ns/core/200704/push http://docs.oasis-open.org/ebxml-msg/ebms/v3.0/ns/core/200704/pushAndPush
PMode.Initiator.Party	Value is an EIC code.



P-Mode Parameter	Profile Value
	The @type attribute is required with fixed value http://www.entsoe.eu/eic-codes/eic- party-codes-x
PMode.Initiator.Role	Set in accordance with ENTSOG AS4 Mapping Table or to AS4 default for test and AU.
PMode.Initiator.Authorisation. username	Not used
PMode.Initiator.Authorisation. password	Not used
PMode.Responder.Party	Value is an EIC code.
	@type attribute required with value http://www.entsoe.eu/eic-codes/eic-party-codes-x
PMode.Responder.Role	Set in accordance with ENTSOG AS4 Mapping Table for business services.
PMode. Responder. Authorisation. username	Not used
PMode. Responder. Authorisation. password	Not used
PMode[1].Protocol.Address	Required, HTTPS URL of the receiver.
PMode[1].Protocol.SOAPVersion	1.2
PMode[1].BusinessInfo.Service	Set in accordance with ENTSOG AS4 Mapping Table, for business services. Default service for test; ebCore AU service for certificate update.
PMode[1].BusinessInfo.Action	Default values from AS4, http://docs.oasis-open.org/ebxml-msg/as4/200902/action, for business services. Test action for test. The ebCore AU values for AU.
PMode[1].BusinessInfo. Properties	Optional
PMode[1].BusinessInfo.MPC	Either not used or (equivalently) set to the ebMS3 default MPC.
PMode[1].Errorhandling.Report. SenderErrorsTo	Not used



P-Mode Parameter	Profile Value
PMode[1].Errorhandling.Report. ReceiverErrorsTo	Not used
PMode[1].Errorhandling.Report. AsResponse	True
PMode[1].Errorhandling.Report. ProcessErrorNotifyConsumer	True (Recommended)
PMode[1].Errorhandling. DeliveryFailuresNotifyProducter	True (Recommended)
PMode[1].Reliability	Not used
PMode[1].Security.WSSversion	1.1.1
PMode[1].Security.X509.Sign	True
PMode[1].Security. X509. Signature.Certificate	Signing Certificate of the Sender
PMode[1].Security. X509. Signature.HashFunction	http://www.w3.org/2001/04/xmlenc#sha256
PMode[1].Security.X509. Signature.Algorithm	http://www.w3.org/2001/04/xmldsig-more#rsa-sha256
PMode[1].Security.X509. Encryption.Encrypt	True
PMode[1].Security.X509. Encryption.Certificate	Encryption Certificate of the Receiver
PMode[1].Security.X509. Encryption.Algorithm	http://www.w3.org/2009/xmlenc11#aes128-gcm
PMode[1].Security.X509. Encryption.MinimalStrength	128



P-Mode Parameter	Profile Value
PMode[1].Security. UsernameToken. username	Not used
PMode[1].Security. UsernameToken. password	Not used
PMode[1].Security. UsernameToken.Digest	Not used
PMode[1].Security. UsernameToken.Nonce	Not used
PMode[1].Security. UsernameToken.Created	Not used
PMode[1].Security. PModeAuthorise	False
PMode[1].Security.SendReceipt	True
PMode[1].Security.SendReceipt. NonRepudiation	True
PMode[1].Security.SendReceipt. ReplyPattern	Response
PMode[1].PayloadService. CompressionType	application/gzip
PMode[1].ReceptionAwareness	True
PMode[1].ReceptionAwareness. Retry	True
PMode[1].ReceptionAwareness. Retry.Parameters	Not profiled



P-Mode Parameter	Profile Value
PMode[1].ReceptionAwareness. DuplicateDetection	True
PMode[1].ReceptionAwareness. DetectDuplicates.Parameters	Not profiled
PMode[1].BusinessInfo. subMPCext	Not used
09	

1009

1010 5 <u>Revision History</u>

tsog

Revision	Date	Editor	Changes Made
v0r1	2013-10-29	PvdE	First Draft for discussion
V0r2	2013-11-18	PvdE	 Textual updates from discussions at F2F 2013- 11-04. Improved separation of the AS4 feature set (chapter 2.2) and the upge profile (2.2). For the
			(chapter 2.2) and the usage profile (2.3). For the feature set the audience are vendors and for the usage profile users/implementers.
100 million (120			 Provided guidance for TLS based on ENISA and other guidelines (section 2.2.6.1).
			 Provided guidance on WS-Security based on ENISA guidelines, advice from XML Security experts (section 2.2.6.2).
			• Added test service (section 2.3.7).
			• Added support for CL3055 (section 2.3.1.1).
			 Guidance on correlation is now mentioned as an option only, leaving choice between document- oriented and service-oriented exchanges (section 2.3.1.3).
			• More guidance on certificates (section 2.3.4.4).
			 Added a section on environments (section 2.3.8).
			• Added an example message (section 3.1).
			 Values to be confirmed: five minutes for retries (section 2.2.5), 10 MB total payload size (section 2.3.6)
V0r3	2013-11-29	PvdE	• Textual updates from F2F on 2013-11-21.
			 Added messaging model diagram (section 2.2.1).
			 Add note that Pull is not required to summary (section 2.2)
			 Added a diagram of AS4 message structure (section 2.2.3).

			 All payloads are carried in separate MIME parts; no support for external payloads; renamed from "attachments" to "payloads" (section 2.2.3.2). The reference to TLS cipher suites is more general (section 2.2.6.1). Simplified party identifiers, only EIC codes are allowed (section 2.3.1.1). ENTSOG will publish Service/Action info (section 2.3.1.2). Guidance on correlation is left to business processes (section 2.3.1.3). Client authentication not recommended (section 2.3.4.2).
			 No preferred CA; state the 3072 is for future applications (section 2.3.4.4). The test service is now in the Usage Profile as it can be provided via configuration (section 2.3.7). The section on constanting onvironments is
			 The section on separating environments is simplified (section 2.3.8). The usage profile on reliable messaging is removed. Fixed reference to BSI TLS document (section 6).
V0r4	2013-12-04		 Updates based on discussions at F2F, 2013-12- 03 Disclaimer added. In 2.2.1, explained Sender-Receiver concepts are orthogonal to Initiator-Responder. Updated guidance on payload size. Added RFC 6176 reference. Improved wording on environments. Anonymous EIC codes in example.
V0r5	2013-12-06	PvdE	Draft finalized in team teleconference.



V0r6	2014-02-14	PvdE, EJvN	 Updates based on team teleconference Generalized title of 2.3.4.4 and updated content to reflect the new appendix on certificate requirements. Added reference to [BSIALG]. Added discussion on key transport algorithms. Updated AES encryption from to <u>http://www.w3.org/2001/04/xmlenc#aes128-cbc</u> to <u>http://www.w3.org/2001/04/xmlenc#aes128-cbc</u>
V0r7	2014-04-22	PvdE	 gcm following [XMLENC1]. ENISA comments: In 2.3.4.1, change use of firewalls from MAY to SHOULD. New section 2.2.7 which recommends IPv6.
V0r8	2014-07-28	PvdE	 The AES-GCM encryption URI is identified using <u>http://www.w3.org/2009/xmlenc11#aes128-gcm</u>. Moved the certificate profile into the Usage Profile section. Minor editorial changes.
V0r9	2014-07-30	PvdE	• Fixed header dates. Accepted all changes to fix Microsoft Word change track formatting errors.
V1r0	2014-09-22	JDK	 Remove "draft" and "not for implementation". Add reference to PoC in introduction.
V1r1	2015-03-05	PvdE	 New draft V1r1 incorporating first updates for 2015: Updates on Role, Service, Action based on meeting of 2015-02-17 (section 2.3.1.2). Message identifiers to be universally unique (2.2.3.1). Updated the example in section 3.1 accordingly.

			•	New profiling for AgreementRef , in support of certificate rollover (section 2.2.3.1 and 2.3.2). No need to be able to set Messageld, RefToMessageld and ConversationId as we're not using them (section 2.2.3.1).
V1r2	2015-03-09	JM, PvdE	•	Service and Action in example are changed to their coded values.
			•	Corrected the current EDIG@S version to 5.1.
			•	Various spelling corrections.
			•	Profiling for MPC (another feature that is not used currently).
			•	Added missing AgreementRef in message example.
			•	Changed year in timestamps in example to 2016.
			•	In section 2.2.1, the requirement to support Two Way MEPs no longer makes sense as it is inconsistent with the profiling of 2.3.1.3, which says that <i>RefToMessageId is not used</i> . Added a note that it may be added in the future.
V1r3	2015-03-18	PvdE	•	Accepted all changes up to and including v1r2 for ease of review.
			•	Added more clarification on Communication vs Business partners.
			•	Changed language on mapping table to not preclude that a future version of the table may be maintained somewhere else/by someone else.
			•	Removed the BRS reference from the mapping table column list.
			•	Added some comments on the relation (degree of overlap) between EDIG@S process categories and ENTSOG Service/Action values.
			•	Added some text for a change (to be confirmed) from using EDIG@S process category names instead of category numbers, and from using



			Document Type names instead of Document Type code, and of Role names instead of Role codes. These are marked as comments and to be processed before finalizing the document.
V1r4	2015-03-24	PvdE	 In Service example, add a prefix <u>http://entsog.eu/services/EDIG@S/</u> to indicate that a Service is based on an EDIG@S service category.
V1r5	2015-04-02	PvdE	• Accepted all changes up to v1r4 for readability.
1			Updates based on conference call of 2015-04-01
			 In section 2.3.6, introduced the EDIGASDocumentType property and added further profiling of the PartInfo element.
			 Renamed the Service Metadata Mapping Table to ENTSOG AS4 Mapping Table.
53			 Introduced the AS4 default action.
			 Changed the example in section 3.1 to use agreed values.
			 Clarified that roles are business roles in 2.3.1.2.4.
			 In 2.3.6, allowed XSDs to be agreed not just per Service/Action, but also for a partner.
V1r6	17/04/15	JM	 Accepted some formatting changes and corrected some small editorial errors.
V1r7	20/04/15	JM	Accepted all changes
V1r8	19/05/15	PvdE	 New section 2.2.8 on configuration management.
V1r9	26/5/15	PvdE	Update on certificate requirements
V1r10	2/6/15	PvdE	• The part property "EDIGASDocumentType" was replaced by an incorrect value in the message example in section 3.1.
V1r11	09/06/15	JM	 Updated Service Field in message example with EDIG@S Code



V1r12	15/06/15	PvDE/JM	 Improved discussion of ENTSOG AS4 Mapping Table
			Editorial clean up
			• Updated reference to Network Code to the Commission Regulation 2015/703.
			 Removed a reference to an unpublished overview of certificate standards and requirements.
			• Updated Agreement Update reference to ebCore Working Draft.
V2r0	17/06/15	JM	Revised to Version number to 2 for publication
V2r1	05/01/16	JM	 Added in confirmation of algorithm requirements
V2r2	09/06/16	PvdE	• Type attribute on Partyld in section 2.3.1.1 added.
			• Type attribute on Service in section 2.3.1.2.1 added.
			 In section 2.3.2, provided a URI-based naming conventions for agreements.
			 In section 2.3.6, the schema is fixed for sender and document type for each receiver.
			 In section 2.3.6, added that EDIG@S XML documents are encoded in UTF-8.
			• Updated example in section 3.1.
			• New section 4, PMode table.
			• Updated reference to ebCore AU to current version.
V2r3	30/06/16	PvdE	 Removed statement on UTF-8 encoding of EDIG@S
			 Added UTF-8 and BOM clarification to SOAP envelope encoding.
L	1		



			 In the example in section 3.1, added a missing closing tag and made ConversationId an empty element as per section 2.3.1.3.
			Added BP20 reference to bibliography.
			 Removed an obsolete duplicate comment on type attribute on Partyld.
			 Added discussion of security token references and indicated a preference for BST in 2.2.6.2.
			 In 2.3.4.3, indicated that parties must select a compatible option for security token references.
V2r4	19/07/16	ICT KG	Reviewed at ITC KG meeting
V2r5	22/08/16	JM	Updated Legal Disclaimer
V2r6	4/10/16	PvdE	 Updated status of ebCore Agreement Update, due its approval as Committee Specification in the OASIS ebCore TC
			 Updated Configuration Management API discussion in section 2.2.8
			• New section 2.4 on Agreement Update.
			• Updated discussion of Service and Action also for ebCore messages.
			• Fixed a typo in section 3.1, message ID was not RFC 2822 compliant.
			 Many editorial changes, a.o. redundant white space.
V2.7	18/10/16		Accepted all changes
			 In 2.2.3.2, changed to reflect that compression is not guaranteed to take place when the compression P-Mode is set.
			 In 2.2.6.1 changed "support TLS 1.2" to "at least support TLS 1.2".
			• In 2.3.1.2.4, added "For business services,".

			 In 2.3.1.3, rephrased as "as content the empty string". Fixed the wording in the first bullet in 2.3.6. In section, improved definition of PMode[1].BusinessInfo.Service, Action and Role to include test and AU.
V2.8	24/10/16	JM	 Reviewed and corrected grammatical errors Created Rev 3 for publication following ITC KG & INT WG approval
V2.9	2/11/16	PvdE	Minor editorial
			 In section 2.2.3.1, add requirement that a Receiving MSH MUST use AgreementRef to select the P-Mode to use for a message: "A compliant product, acting as Receiver, MUST take the value of the AS4 AgreementRef header into account when selecting the applicable P-Mode." This is needed so that the right certificates are selected.
			 In section 2.3.1.2.4, added the underlined eight words to the sentence "Implementations of this profile MUST use the Service, Action, From/Role and To/Role values to use specified in this table for the <u>data exchanges covered by the table</u>" to explain that for other exchanges, the profile does not apply. This is intended to help users that also want to use AS4 for other exchanges.
			 In section 2.3.4.5, removed "Class 2" terminology for requirements, as the term creates confusion. Some CAs have different categories and/or constraints. The reference to NCP is now the only constraint.
			 Renamed title of section 2.3.4.5.5 to include TLS as well.
			 In 2.3.4.5.4, clarified that many CAs do not support the use of EIC codes as CN in

V3.0	PvdE		 certificates, and that therefore this is not mandatory. In section 2.3.4.5.5, KeyAgreement requirement dropped. In the References section, upgraded to references to the ENISA report from the 2013 to the (most recent) 2014 version. Added back in the 2013 ENISA reference as requested by ITC KG
			 Approved as v3.0 by ITC KG
V3r1	PvdE		 Updated the references of ETSI ESI European Norms to the current versions. Some re-structuring of requirements on certificates, making it clear the review process applies to all certificates and CAs. Harmonized "CA" as abbreviation for Certification Authority.
			• Mention that EV certificates may be used.
			 Mentioned options for EIC code in certificate.
V3r2	PvdE	2016-12- 23	 Incorporated improvements in the sections on Certificates, TLS and IP networking from the Interactive and Integrated profiles, to create a common base and consistency with the other documents.
			 New minor section "Networking" in Usage Profile to cover IPv4/IPv6.
			 Removed reference to private networks, as the network code states that the Internet is to be used and for consistency with other profiles.
V3.3	PvdE	2017-02- 13	• Specified the use of the AS4 P-Mode values for <i>Service</i> and <i>Role</i> for situations where the data exchange is not classified. (For <i>Action</i> , the default value was already specified).



V3.4	PvdE	2017-02- 24	• Added an example of unclassified exchanges using default Service and Role values in section 3.2. The other example is now in the subsection 3.1.
V3.5	PvdE	2017-03- 28	 In section 2.3.6, changed the requirement on presence of the EDIGASDocumentType part property from MUST to SHOULD.





european network

	1086 1087	[RFC6555]	D. Wing et al. Happy Eyeballs: Success with Dual-Stack Hosts. <u>http://tools.ietf.org/html/rfc6555</u>
	1088 1089 1090	[TLSSP]	Transport Layer Security (TLS) Parameters. Last Updated 2013-10-03. <u>http://www.iana.org/assignments/tls-parameters/tls-parameters.xml#tls-parameters-4</u>
	1091 1092 1093 1094	[TS119312]	ETSI TS 119 312 V1.1.1 Electronic Signatures and Infrastructures (ESI); Cryptographic Suites. <u>http://www.etsi.org/deliver/etsi_ts/119300_119399/119312/01.01.01_60/ts_119312v010101p.pdf</u>
	1095 1096 1097	[WSSSMS]	OASIS Web Services Security: SOAP Message Security Version 1.1.1. OASIS Standard, May 2012. <u>http://docs.oasis-open.org/wss-m/wss/v1.1.1/wss-SOAPMessageSecurity-v1.1.1.doc</u>
	1098 1099 1100	[WSSSWA]	OASIS Web Services Security: Web Services Security SOAP Message with Attachments (SwA) Profile Version 1.1.1. OASIS Standard, May 2012. http://docs.oasis-open.org/wss-m/wss/v1.1.1/wss-SwAProfile-v1.1.1.doc
	1101 1102 1103 1104	[WSSX509]	OASIS Web Services Security: Web Services Security X.509 Certificate Token Profile Version 1.1.1. OASIS Standard, May 2012. <u>http://docs.oasis-open.org/wss-m/wss/v1.1.1/wss-x509TokenProfile-v1.1.1.doc</u>
11.000	1105 1106	[XMLDSIG]	XML Signature Syntax and Processing (Second Edition). W3C Recommendation 10 June 2008. <u>http://www.w3.org/TR/2008/REC-xmldsig-core-20080610</u>
	1107 1108	[XMLDSIG1]	XML Signature Syntax and Processing Version 1.1. W3C Recommendation 11 April 2013. <u>http://www.w3.org/TR/xmldsig-core1/</u>
	1109 1110	[XDSIGBP]	XML Signature Best Practices. W3C Working Group Note 11 April 2013. http://www.w3.org/TR/2013/NOTE-xmldsig-bestpractices-20130411/
	1111 1112	[XMLENC]	XML Encryption Syntax and Processing. W3C Recommendation 10 December 2002. <u>http://www.w3.org/TR/xmlenc-core/</u>
	1113 1114	[XMLENC1]	XML Encryption Syntax and Processing Version 1.1. W3C Recommendation 11 April 2013. <u>http://www.w3.org/TR/xmlenc-core1/</u>