

Brussels – 31 May 2017

## **CBA** methodology update

### Webinar on identified possible improvements

Stefano Astorri – Adviser System Development Laurent Percebois – Adviser Market

Image Courtesy of Thyssengas





**1. Introduction** 

2. Timeline for updating

3. Online survey

4. Identified CBA update principles

### **5.** Conclusion



### Introduction

## Why a CBA methodology



- > Regulation (EC) 347/2013 represents the regulatory reference for the Energy-System Wide CBA methodology
- > Regulation (EC) 347/2013 defines the use of CBA Methodology for
  - the development of TYNDP
  - as input for the selection of Projects of Common Interest (PCIs)
  - as basis to investment request (incl. Cross Border Cost Allocation)
  - as basis to allow promoters to request financial assistance (CEF)
- > CBA methodology is a mandatory step in the preparation of TYNDPs by ENTSOG

### CBA methodology is a core element for TYNDP, PCI selection and a reference for investment requests and financial assistance

# Why to update CBA methodology (1/3)

> Current CBA methodology was developed in several stages by ENTSOG

- initial version November 2013
- adapted version August 2014
- approved by the EC in February 2015
- > Current CBA methodology has been used by ENTSOG
  - for TYNDP 2015 and 2017
  - to contribute to the 2<sup>nd</sup> and 3<sup>rd</sup> EC PCI Selection process

### From the experience built in previous TYNDPs and PCI selections ENTSOG sees benefit in updating the CBA methodology

# Why to update CBA methodology (2/3)

- > Reg. 347/2013 states that the CBA Methodology 'shall be updated and improved regularly' and ENTSOG or ACER can set off the CBA methodology updating process
- > The proposed CBA methodology update principles incorporate feedback received from stakeholders in different occasions (TYNDP, PCIs...)
- > Reg. 347/2013 states that 'prior to submitting their respective methodologies, the ENTSO for Electricity and the ENTSO for Gas shall conduct an extensive consultation process involving at least the organizations representing all relevant stakeholders

### Stakeholders input represents a key element for the CBA methodology update

# Why to update CBA methodology (3/3)

- "ENTSOG sees benefits in updating and improving the CBA methodology to be applied for the preparation of its TYNDP 2018, as foreseen in Article 11(6) of Regulation (EU) 347/2013".
- > ENTSOG 2017 Annual Work Programme (AWP) lists CBA methodology update in 2017 and 2018 as one of the main deliverable
- > The current CBA methodology has been applied to develop TYNDP 2015 and TYNDP 2017. For TYNDP 2017 ENTSOG has complemented the CBA methodology with additional elements on a voluntary basis

### Early enough approval of CBA methodology is key for implementation in TYNDP 2018



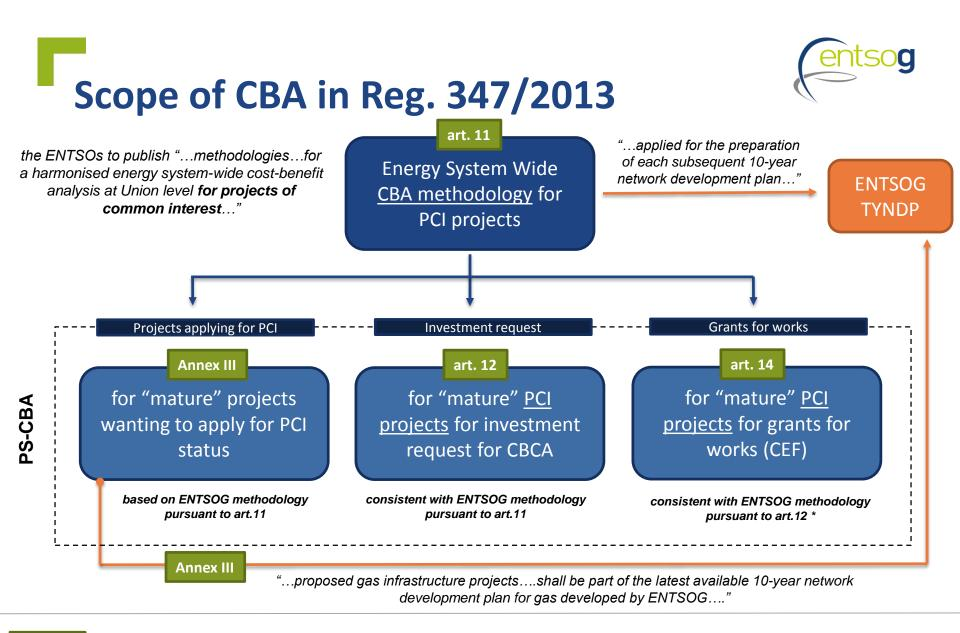


#### In January-February 2017, ENTSOG consulted Prime Movers

- > As part of Reg. 347/2013, CBA Prime Movers (CBA PM) group was set up in order to identify most expected improvements for CBA methodology
- > CBA PM gathered:
  - Representatives of network users
  - Industry associations
  - Consultancies and experts
  - International policy organisations
  - ACER
  - The European Commission
  - Representatives of gas infrastructures



### The proposed CBA methodology update principles take into account CBA PM contribution



Annex V Input and assessment period: The methodology shall be based on a common input data set representing the Union's electricity and gas systems in the years n+5, n+10, n+15, and n+20

# Outline of the current CBA methodology

#### *Reflecting Reg.* 347/2013 articles a 2-step CBA methodology consisting of:

#### > TYNDP-STEP CBA

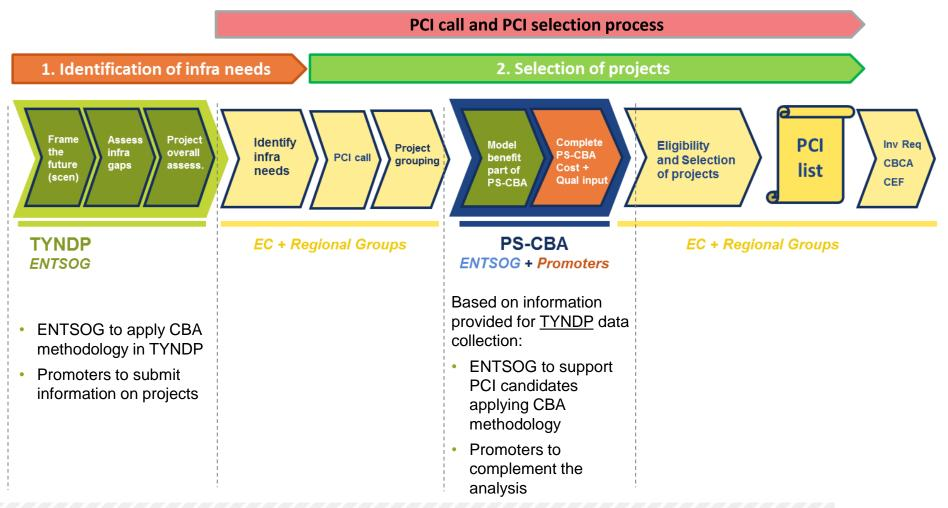
- to provide an overall assessment of the European gas system under different infrastructure levels
- to assess the impact of the whole list of PCI projects from the previous approved "List"
- to collect and define all data necessary for the implementation of CBA
- to create a common dataset and the basis for the PS-CBA step to be carried by promoters

#### > PROJECT-SPECIFIC CBA

- to provide an individual assessment of projects submitted for the TYNDP in order to show
  - o if a project shows social benefits (incl. qualitative)
  - o the financial sustainability of projects
- based on data from TYNDP-Step + projects financial data (as per Reg. 347, Annex V.5)
- to perform both economic and financial analysis (economic and financial template)

### Current CBA methodology as a 2-step approach involving both ENTSOG and promoters



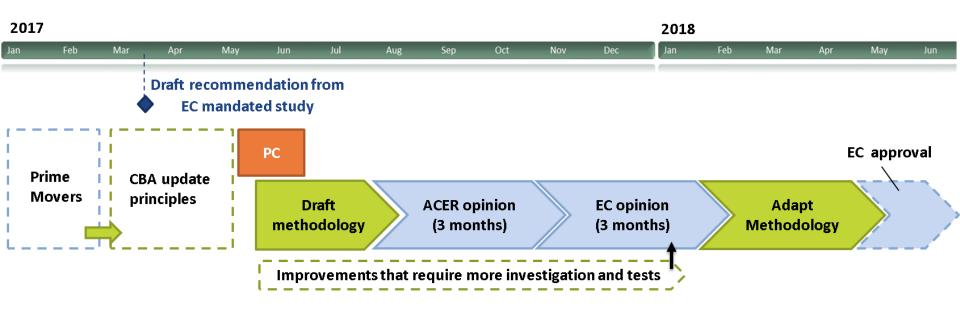




### **Timeline for updating**







- > Timeline based on Art. 11(1) to 11(5) of Reg. 347/2013
- > Some improvements (requiring more investigation and testing) will only be ready for the Adapted Methodology
- > Updated CBA methodology to be used for TYNDP 2018 will require that the Commission can approve it in accordance with TYNDP 2018 timeline



### **Public Consultation**





### Stakeholders input represents a key element for the CBA methodology update

What: public consultation on identified principles for possible

**improvements** of CBA methodology

When: from 19th May to 16 June 2017

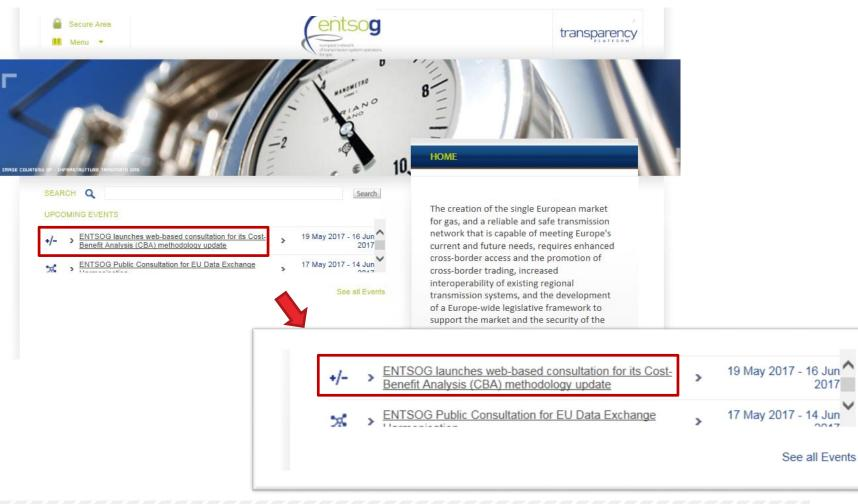
Where: online

Who: all stakeholders interested in gas infrastructure development



### How to reply to the consultation (1)

#### ENTSOG main webpage



201



### How to reply to the consultation (2)

#### Event page: CBA meth. update

EVENTS	+/-	ENTSOG launches web-based consultation for its Cost-Benefit Analysis (CBA) methodology update	19 May 2017 - 16 Jun 2017	Web-based consultation ending 16 June 2017
> WELCOME				
> AGENDA	Welcom	ne		
> REGISTRATION	ENTSOG I	aunches web-based consultation for its Cost-Benefit Analy	sis (CBA) methodology update	
<ul> <li>VENUE</li> <li>DOWNLOADS</li> <li>Supporting documents</li> </ul>	The Europ developme The Energ European 2015) and (EU) 347/2 Based on t ENTSOG s the prepara	consults stakeholders on Cost-Benefit Analysis (CBA) methodol ean Network of Transmission System Operators for Gas (ENTS ent to take part to the web-based consultation for the Cost-Bene y System-Wide Cost-Benefit Analysis Methodology currently in Commission in February 2015. This methodology was used to o the Ten Year Network Development Plan 2017 (TYNDP 2017). 2013 and it is especially used for the selection of Project of Com the experience gained from the development of TYNDP 2015, T sees benefits in updating and improving the CBA methodology. ation of the next editions of TYNDP, PCI list and preparation of nt was a key component also to ENTSOG's development of the	COG) invites all stakeholders interest fit Analysis (CBA) methodology upd use was developed by ENTSOG and levelop the Ten Year Network Devel The CBA methodology is aligned to mon Interest (PCI)s. YNDP 2017 and the 2nd and 3rd PC The new version of the methodology Cross-Border Cost Allocation (CBC/	ate. d approved by the lopment Plan 2015 (TYNDP requirements in Regulation CI selection processes, will be a cornerstone for A) analyses. Stakeholder
	The consu	ultation starts today (19 May) and will be open until 16 June	2017.	
	Next step:		e survey	
	material he	onnaire is composed of six sections and 22 questions. Participa ere before answering the questionnaire <u>here</u> . Documents which gy ( <u>link</u> ) and the TYNDP 2017 ( <u>link</u> ).		



### **Identified CBA update principles**

# Areas of possible improvement



### **1. Simplification**

#### 2. Mc Objective:

3. Mo

4. CB/

5. Otł

- > Ensure readability and user-friendliness
- > Emphasis on methodogical aspects
- > Focus on significant results

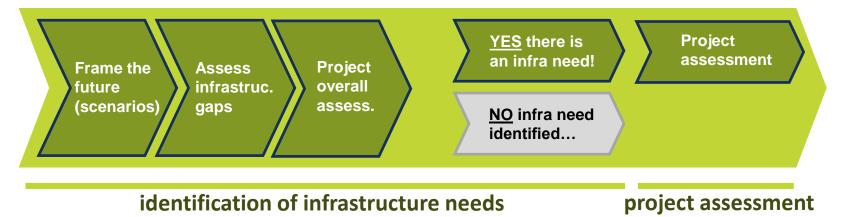
## 1.1 Simplification of the document



- > Focus on methodological aspects
- > Assumptions and input to be examined principle-wise
- > ... leaving actual scenario development process to TYNDP (in line with the provision of the interlinked model)
- > Improvement of the terminology used
- > CBA methodology to cover different fields of application

# 1.2. Infrastructure needs identification

TYNDP with a role in the identification of infrastructure gaps in areas where additional infrastructure may be needed



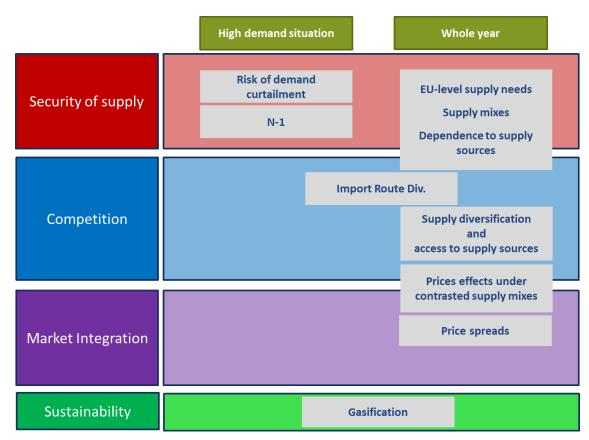
 $\Rightarrow$  to focus assess projects against situation where further infrastructure is needed  $\leftarrow$ 

#### TYNDP to set the frame for the project-specific assessment

- > to ensure a focused project assessment
- > while keeping a comparable basis for <u>all</u> projects
- > to be always complemented by promoters qualitative assessment

# 1.3 Indicators





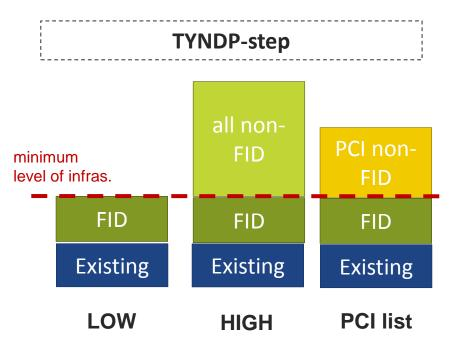
In the current methodology those indicators are split in two groups: capacity-based indicators and modellingbased indicators

### CBA methodology to cover all specific criteria of the Regulation and to ensure comparability of project assessment

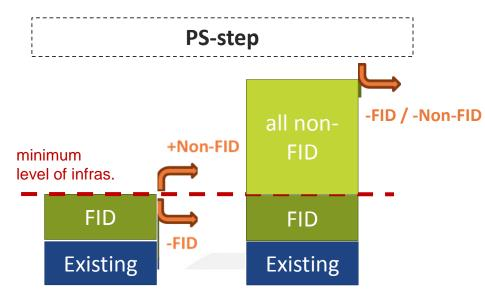
# The incremental approach



The CBA methodology assesses the impact of an infrastructure calculating different indicators while using an <u>INCREMENTAL APPROACH</u>



- > Identification of infrastructure gaps in LOW
- > different level of project interaction according to their maturity
- > assessment of the gas system under the projects from the latest PCI List



LOW

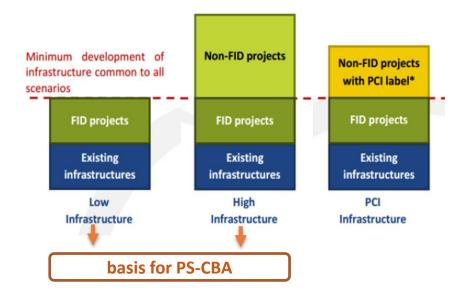
HIGH

- Based on its status an additional assessment is carried adding/removing each project from both infra level
- > The difference between the two assessments measures the impact of the project from a quantitative and monetary point of view

# 1.4 Infrastructure levels (1)



#### **Current CBA methodology**

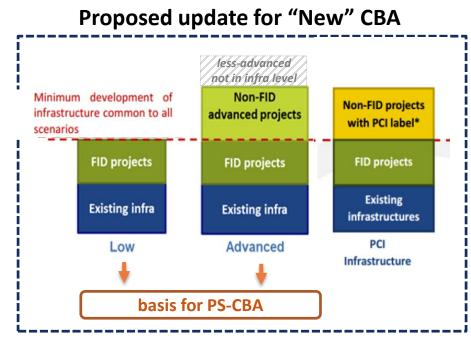


Infrastructure levels represent different potential levels of development of the European network system (based on project advancement status) and are used

- > for the identification of infrastructure gaps
- > as basis for the each project-specific assessment (adding/removing each project one by one)
- > to evaluate the impact of the current approved PCI List



### 1.4 Infrastructure levels (2)



ENTSOG proposes to:

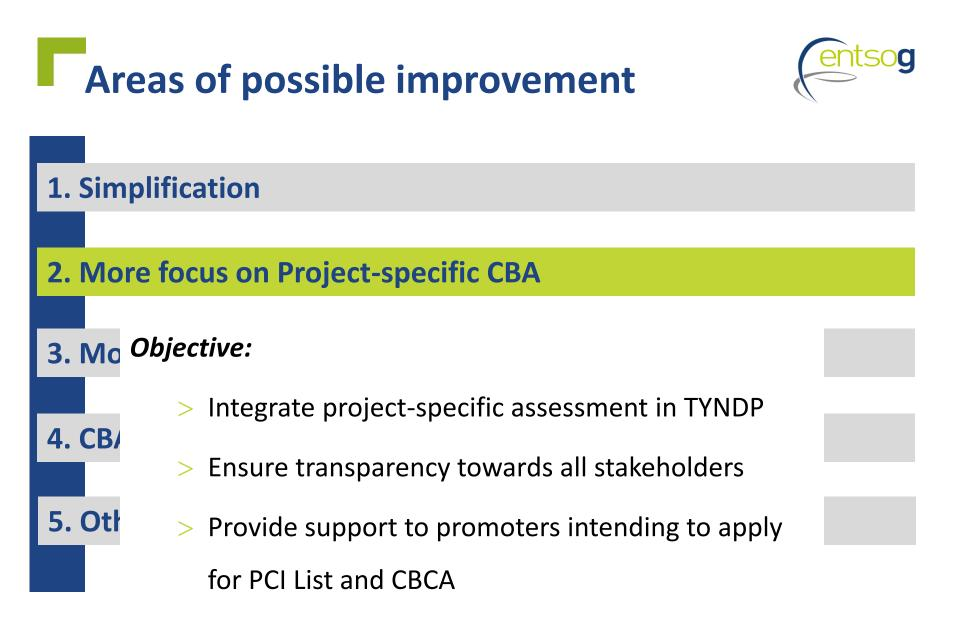
- > remove the HIGH infra level considered not realistic
- > include the ADVANCED infra level to better reflect different project maturity when identifying infrastructure gaps
- ⇒ This approach does not prevent less-advanced projects to be assessed against LOW and ADVANCED infra level ←
- > additionally ENTSOG consults on the relevance of the PCI infra level





Current CBA methodology	Possible improvements						
Very TYNDP-oriented	⇒ Focus on methodological aspects, to improve usability						
Detailed description of assumptions and input that may instead change over time	⇒ More principle-wise and flexible methodology						
Huge amount of results not always perceived as user-friendly	<ul> <li>⇒ TYNDP to set the frame for the project- specific assessment</li> <li>⇒ Focus on limited and significant results</li> </ul>						
HIGH infra level as basis for project assessment considered not realistic	⇒ Consider more realistic infra level, without preventing less-advanced projects from being assessed						

# Simplification should not decrease the capacity of the CBA methodology to analyze in depth the impact of a given project







*Three interconnected "steps" to be considered:* 

> Project grouping guidelines

> Definition of a project fiche template in the CBA methodology

> Application of CBA methodology to TYNDP with inclusion of PS-CBA in

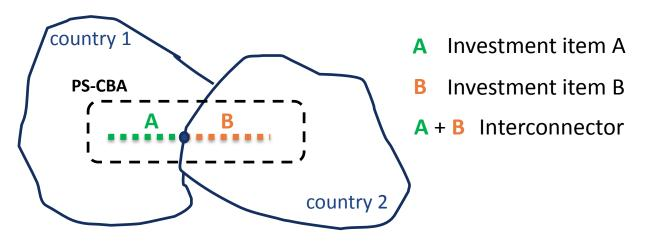
TYNDP

# 2.1 Project grouping



### Project grouping is a prerequisite of project-specific assessment

- > TYNDP projects are submitted as "investment items"
- > PS-CBA frequently requires functionality-related project items to be considered jointly in order to have impact



ENTSOG proposes that CBA methodology would include guidance for project grouping and consults on the possible criteria to be used

# 2.2 Project fiche



### Project fiche template to provide a standardized approach to projects

### in delivering

- > projects information (as collected by promoters)
- > results of the project-specific assessment
- > other relevant information

incop Fiche reconstruction Group nam	e - To be filled in by promoters														
			CAPER	patton SUR 2											
lescription - To be filled in by promotors															
deale provide the recessary descriptions															
been proofs the recentary description. Recall you have any change in the schedule compared to project submissio	a in 11507 glosse report it here-														
rejects Constituting the Group															
Project Code Project Name Promoter	Applied for Int. PCI Int. 2nd PCI List No.									he	r	ρ			
											<u> </u>	<u> </u>			
complementarity - based on PCI call information Project Cole Project Name Promoter 1							_		_						_
	Simulation Results - based on PS-CBA r bits values are the incremental impact of the proop op to	esuits Free deep tail the	Treshol	d defined by Real	ional Gro										
reject Overview - based on TYNDP project data										2010					
ananitation Projects															
	Azzess to supply sources (sb-of sources)	Value	Cefta	Value	Delta	Value	Oeta	Value	Dette	Value	Outa	Value	Oalta	Value	
	Dependence to UNG (N)														I
G Prejosta	Dependence to Russia (Nil														I
Project Code Country Operator						_									I
ndeground Storage Projects	Donation Rate (NJ - Ukraine route disruption					_									1
	Disruption Fate (N) - Belans-route donation		_						-				-		ę
	Disruption Fate (N) - Without any supply disruption								-				-		ą
	10														4
iroup Benefits - Pre-filled by ENTSOG based on selec	6-1 for ESW CBA (N)														ė
omments on benefits - To be filled in by promoters		ADVANCED													
place provide the necessary informations		2020 Games Evalution		2025 The Transition						2030 The Transition					
			Celta		Delta		Orta				Geita		Onits	Yahar	
	Access to scapply sources (while Fasarces)					_									T
	Dependence to UNG (%)														1
	Dependence to Russia (%)		_			_			-				-		ę
	Disruption Faste (N) - Ukraine route disruption								-						ą
	Disruption Rate (N) - Delana route diaruption														4
	Disruption Faite (%) - Without any supply disruption								-						ó
	+0														f
	N-1 for ESW CBA (N)														1
					_				_				_		17

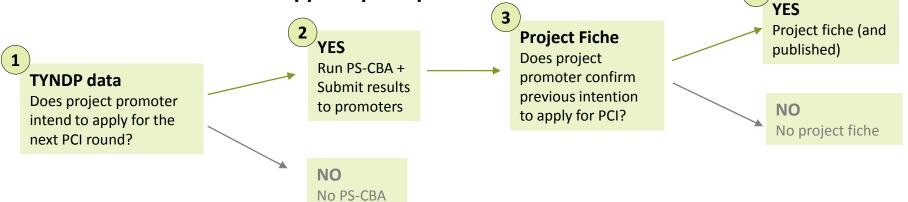
... and to simplify the assessment/valuation of projects

### CBA methodology to include the principle for a Project Fiche template at project group level to be used for all PS-CBA purposes

### 2.3 PS-CBA in TYNDP (1)



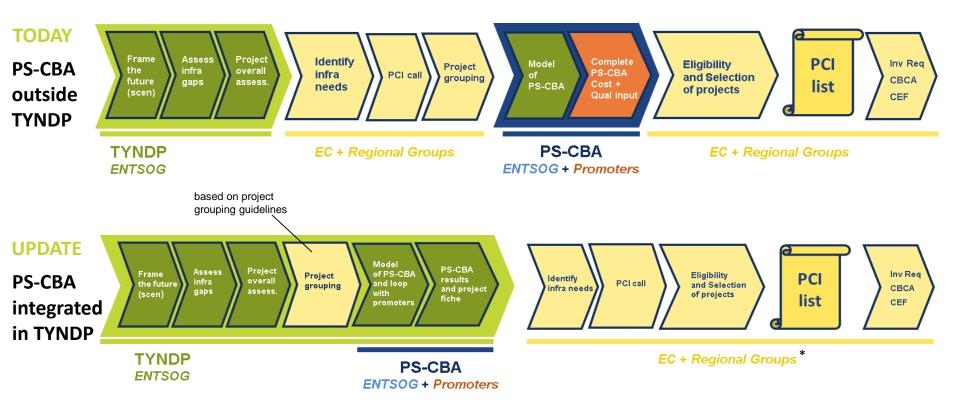
- A centralised process ensuring transparency, level-playing field and control over timeline
- > Transparent PS-CBAs providing a key input to PCI process and CBCA
- > In line with ENTSO-E applied principles



- 1 Project scope: intention to apply as PCI (in TYNDP project collection)
- 2 Run PS-CBA on project groups + loop process with promoters (TYNDP development timeline to be extended accordingly)
- **3** Promoters' comment on PS-CBA / confirm intention to apply PCI
- **4** Project Fiche publication in TYNDP
  - Benefits
  - Costs unless marked as confidential by promoters



## 2.3 PS-CBA in TYNDP (2)



### Integrated TYNDP and PS-CBA assessment supporting promoters and providing transparent and comparable input to all stakeholders

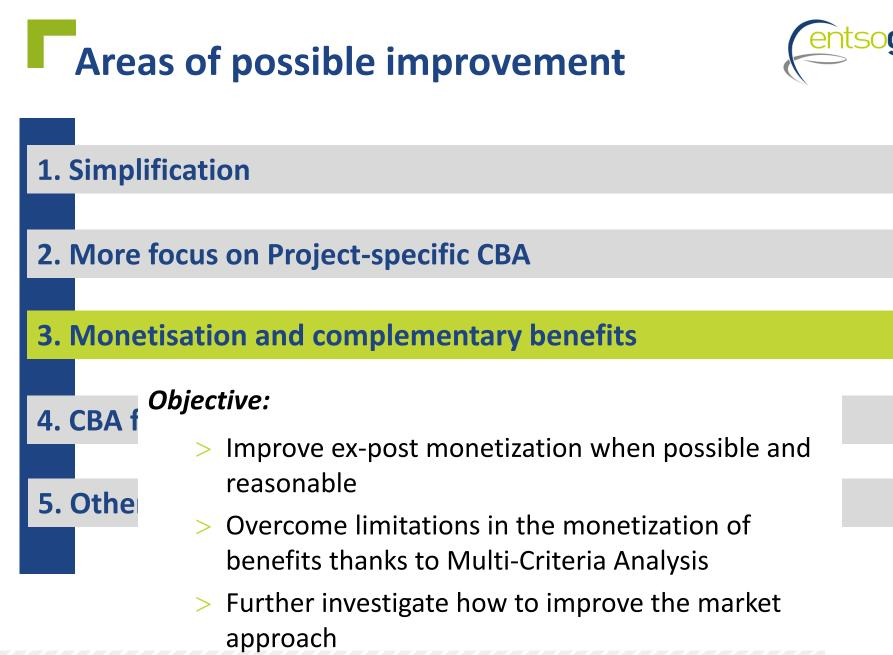
\* ENTSOG is not responsible for the process outside the TYNDP and this representation is purely indicative and based on the past observed PCI process. The representation aims only to show which elements of PS-CBA could be integrated in the TYNDP process as part of the CBA methodology update and in order to better support promoters, institutions and stakeholders.

# Focus on Project-specific CBA



Current CBA methodology	Possible improvements							
Focus on two different steps: TYNDP-step and PS-CBA-step	<ul> <li>⇒ Integration of PS-CBA in TYNDP</li> <li>⇒ Project grouping as prerequisite</li> <li>⇒ Definition of a standard Project Fiche</li> <li>template to present results for all CBA</li> <li>purposes and to ensure transparency to all</li> <li>stakeholders</li> </ul>							
Project-specific assessment not published with TYNDP	$\Rightarrow$ Publication of project fiche with main project information and assessment results							
Today PS-CBA run only after PCI call	⇒ Results to be provided before PCI process and other uses to support all stakeholders							

Integrated project-specific CBA assessment in TYNDP to support project promoters and ensure transparency towards all stakeholders



# 3. Benefits and monetisation



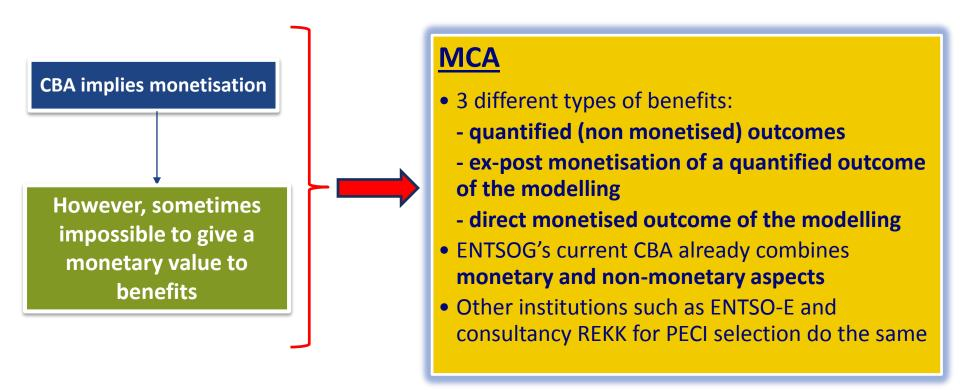
#### Some thoughts on monetisation

#### > Comparing costs and benefits in EUR terms is appealing, but...

- Monetisation depends on assumptions and inputs, and market behaviour
- Monetary benefits: uncertain and hard to capture while costs more certain
- Expressing project's impact in EUR terms may not be sufficient for a fully-informed decisional process
- Is monetisation always compatible with promoting "most needed" projects?
- Further monetisation potentially in conflict with expected simplification



### 3.1 Multi-Criteria Analysis (MCA)

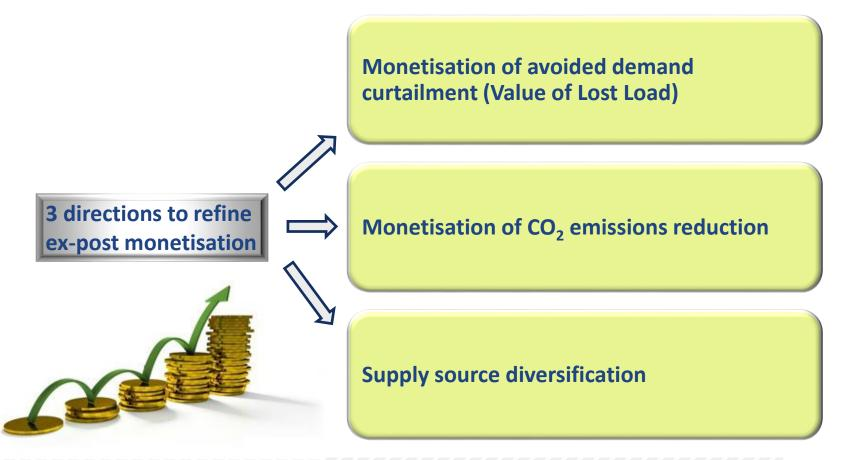


Multi-Criteria Analysis (MCA) to allow the 3 types of benefits to co-exist and to ensure project comparison

### 3.2 Ex-post monetisation (1/4)



Some stakeholders pointed out need for improvement of the monetization of quantified outcomes of the modelling



## 3.2 Ex-post monetisation (2/4)



#### Avoided demand curtailment and VoLL assessment

> This topic addresses Security of Supply (SoS). The current approach is based on the same value

for VoLL across Europe, as a level-playing field



- > ENTSOG approach ensures project comparison and level-playing field (prerequisite for processes like PCI)
- > As an alternative, MS- or sector-specific VoLLs may be used reality, but to be considered carefully

### ENTSOG welcomes suggestions for improvement of VoLL approach



### 3.2 Ex-post monetisation (3/4)

#### Avoided CO<sub>2</sub> emissions

Sustainability is key for project	Development of renewable energy	Substitution for more polluting sources	Interlinkage with electricity
assessment, as	Biomethane	CCGT substituting	Power-to-gas
per Reg.	Synth gases	for coal-powered plants	(P2G)
347/2013		Gasification	

> TYNDP and CBA consider various scenarios and their impact on CO<sub>2</sub> reflecting the role of natural gas and renewables gas. The interlinked model already refers to P2G, as will TYNDP 2018

- > Assessment of projects for mature gas markets is more difficult than in 'gasification' MSs
- > Some stakeholders suggested use of Social Cost of Carbon (SCC) instead of CO<sub>2</sub> market prices, for full impact assessment of externalities

### ENTSOG welcomes suggestions regarding how to factor CO<sub>2</sub> reduction in mature and non-mature gas markets and views on SCC

### 3.2 Ex-post monetisation (4/4)



#### Supply source diversification, and others

- > Measuring the number of alternative gas sources for a given MS is a valuable information
- Other institutions refer to supply source diversification, such as EC for the 3<sup>rd</sup> PCI selection process
- Currently, this quantitative value is not monetised in TYNDP and CBA methodology



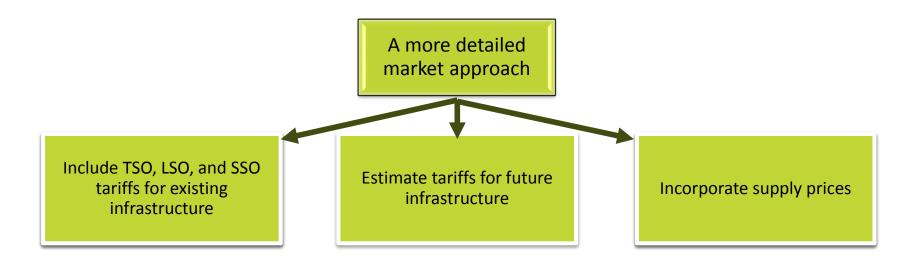
#### ENTSOG welcomes proposals regarding the monetisation of supply source diversification and monetisation of other indicators

# 3.3 Market layer & modelling assumptions (1/4)

#### Some stakeholders consider that market assumptions should be refined

#### > Current TYNDP approach

- Networks operating in an optimal way
- Markets operating under perfect competition and no commercial distortion (Network Codes fully applicable)
- Flows are modelled on the basis of the socalled 'weight of infrastructures'
- Information source for prices is public (IEA WEO)



# 3.3 Market layer & modelling assumptions (2/4)

Redefine network and market assumptions?

Pros of infrastructure tariffs in TYNDP and CBA

- More realism, since the pancaking effect plays on the cost of gas routes (see next slide)
- Better assessment of competition and complementarity of gas routes
- More comprehensive approach to EU gas market

Cons of infrastructure tariffs in TYNDP and CBA

- Tariffs may be adjusted for non-competitive reasons, introducing a bias in project assessment
- Mismatch between tariff validity and life of project
- Estimation of tariffs for new projects not trivial
- Data for negotiated TPA or exempted infrastructure
- Difficulty to assess external factors on tariffs (CBCA, Inter-TSO Compensation mechanisms, State aid, regulatory regimes)

# 3.3 Market layer & modelling assumptions (3/4)

#### +New IP: potential effect on hub price 4? Hub 2 **IP tariff A** Hub 3 **IP tariff B** IP tariff C Hub 4 Hub 1 Price 4 Price 3 Price 2 Price 1 Hub 1 Hub 2 Hub 3 Hub 4

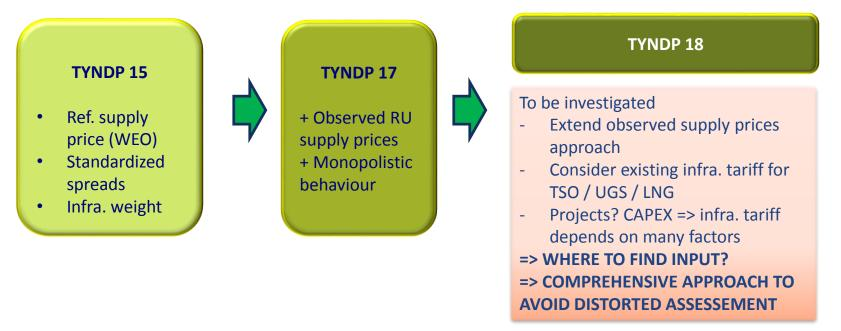
Transit and the pancaking effect

- Cumulative IP tariffs along gas routes are accounted for in hub prices
- The pancaking effect modifies hub prices and changes welfare analysis

# 3.3 Market layer & modelling assumptions (4/4)

#### Extend the market layer in the modelling

#### > Favour a step-by-step approach



ENTSOG deems it necessary to further investigate the market layer. Clarity on possible way forward for this CBA update in "adapted" methodology



#### Import price spread configuration

Context	<ul> <li>TYNDP 2017 introduced import price spread configuration, as decided by ENTSOG and stakeholders</li> <li>Goal was also to measure how infrastructures may mitigate monopoly pricing behavior, based on public information</li> </ul>
Principle	<ul> <li>Confronted to a new alternative supplier, the incumbent is deemed to stick to its pricing strategy until it loses volumes to the newcomer at a certain level</li> <li>Afterwards, the incumbent adjusts to the pricing strategy of the newcomer</li> <li>This approach relies on several inputs and assumptions</li> </ul>
Feedback	<ul> <li>ACER and stakeholders praised this import price spread configuration (respectively in ACER's Public opinion and responses to the TYNDP public consultation)</li> </ul>


ENTSOG supports the further use of the import price spread configuration and welcomes proposals for input sources and improvement

# 3.4 Specific market & model topics (2/3)

#### Information sources for supply prices

- > Public information sources are key for ENTSOG's TYNDP
- > IEA WEO is major reference in both ENTSOG and ENTSO-E TYNDPs
- > Some stakeholders suggest that differentiating prices per supply sources would be an improvement in terms of realism
- > This could also contribute to a better analysis of competitive behavior among gas suppliers
- > Provisions from Reg. 347/2013 make it possible for ENTSOG to receive data from other institutions such as EC and ACER

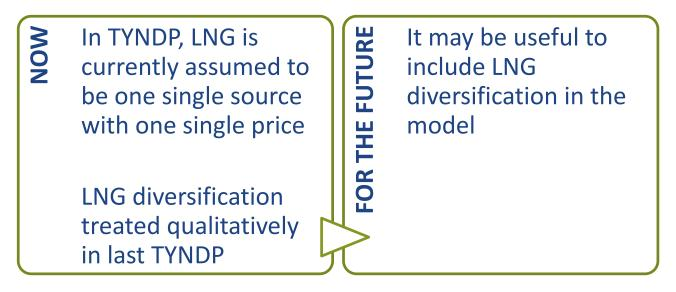
ENTSOG sees benefits in considering different prices for sources. Difficulties lie in the availability of reliable information, especially for the full considered time horizons







#### LNG diversification



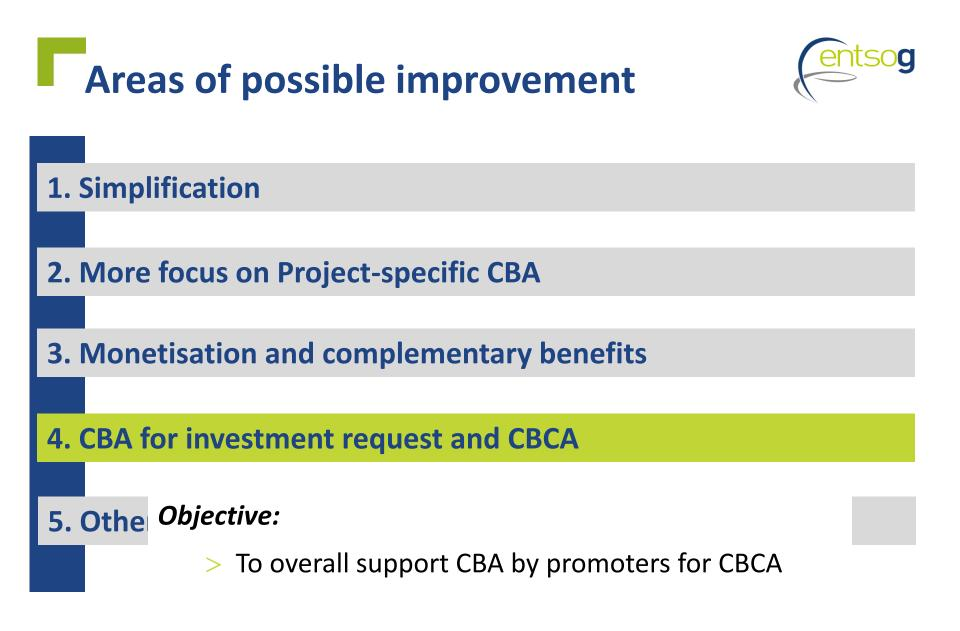
- > LNG is a global market and affected by global price oscillations
- > Specificity of LNG to contribute to supply source diversification was addressed and justifies further consideration

### ENTSOG considers to explore the embedding of LNG diversification in the modelling assumptions and welcomes stakeholders' views

# Monetisation & complementary benefits

Current CBA methodology	Possible improvements		
Monetary and non-monetary assessment already used	$\Rightarrow$ Further develop the MCA approach		
Ex-post monetization considered by some stakeholders "limited"	⇒ ENTSOG has identified some areas where ex- post monetisation can be reinforced or further developed (e.g. VoLL; supply source diversification)		
Feedback from stakeholders that the market approach could be further developed	<ul> <li>⇒ Comprehensive approach and reliable input required to avoid distorted analysis</li> <li>⇒ ENTSOG to further investigate this element and its inclusion to be potentially considered in the phase of adaptation of the methodology</li> </ul>		
Import price spread configuration, prices non- differentiated per supply sources, and LNG considered as one single source	⇒ Refine import price spread configuration, differentiate prices per supply sources and refer to LNG as a multiplicity of sources		

Refining monetization requires to solve trade-offs between realism and simplicity, and it needs further investigation and consensus on assumptions

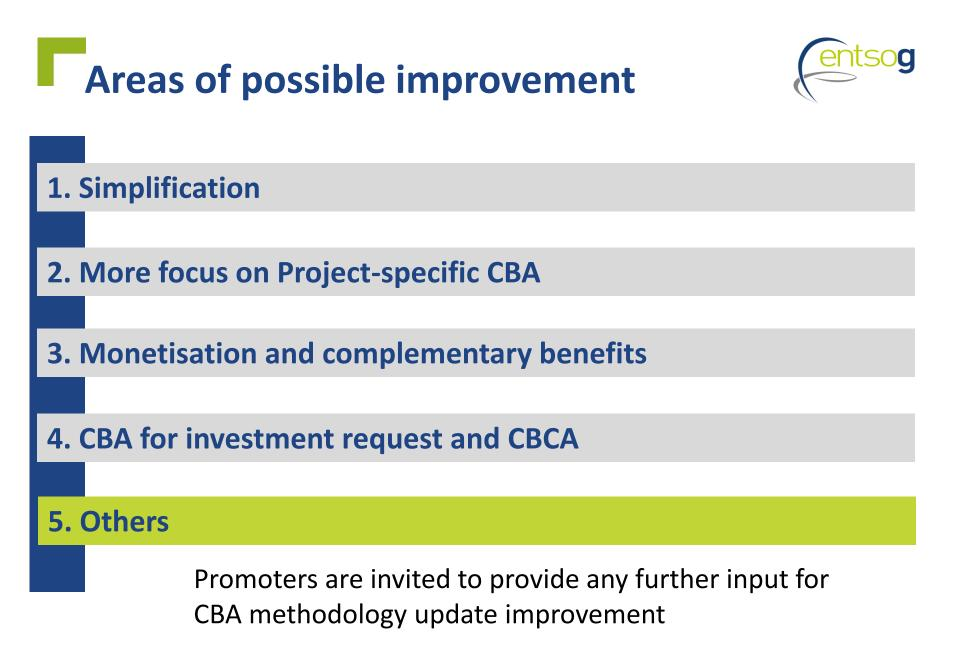


# 4.1 CBA for investment request and CBCA

> Art. 12 of Reg. 347/2013 states that project promoters whose PCI projects have reached sufficient maturity shall submit an investment request including a request for cross-border cost allocation (CBCA) alongside a PS-CBA consistent with the methodology developed by ENTSOG

# CBA methodology to offer support to promoters when running PS-CBA for CBCA through:

- > definition of common input required
- > adequate country detailed outputs
- > a standard Project Fiche template ensuring consistency in the presentation of results and improving their readability
- > CBCA (cost allocation) part of investment request to remain a separate process from the PS-CBA





### Conclusion





#### Simplification

- Focus on methodological aspects
- More principle-wise and flexibility
- TYNDP to set the frame for PS-specific assessment, with focus on significant results
- More realistic basis for project-specific assessment without preventing assessment of less-advanced projects

#### Monetisation and complementary benefits

- MCA approach
- Reinforce ex-post monetisation
- Further investigate market layer
- Improve import price spread configuration, differentiated prices and LNG specificity

#### More focus on Project-specific CBA

- Integration of PS-CBA in TYNDP, with project grouping, and definition of a standard Project Fiche template to present results for all CBA purposes and to ensure transparency to all stakeholders
- Publication of project fiche with main project information and assessment results
- Standard approach and results to support PCI process and other uses

#### CBA for investment request and CBCA

- Definition of the common input required
- Adequate country detailed outputs
- A standard project fiche template ensuring consistency in the presentation of results



### We look forward for your feedback!



### **Thank You for Your Attention**

Stefano Astorri – Adviser System Development Laurent Percebois – Adviser Market

ENTSOG -- European Network of Transmission System Operators for Gas Avenue de Cortenbergh 100, B-1000 Brussels

EML:Stefano.Astorri@entsog.euLaurent.Percebois@entsog.euWWW:www.entsog.eu